



Step-By-Step



Canadä

Aussi offert en français sous le titre : Lignes directrices fédérales sur les pensions alimentaires pour enfants : étape par étape

Permission to copy

Information contained in this guide may be reproduced, in part or in whole, and by any means, for personal or public non-commercial purposes, without charge or further permission, unless otherwise specified.

You are asked to:

- exercise due diligence in ensuring the accuracy of the materials reproduced;
- indicate both the complete title of the materials reproduced, as well as the author organization; and
- indicate that the reproduction is a copy of an official work that is published by the Government of Canada and that the reproduction has not been produced in affiliation with, or with the endorsement of the Government of Canada.

Commercial reproduction and distribution is prohibited except with written permission from the Department of Justice Canada.

For more information, please contact us at webadmin@justice.gc.ca.

© Her Majesty the Queen in Right of Canada, represented by the Minister of Justice and Attorney General of Canada, 2021

ISBN J2-196/2021E-PDF

Catalogue No. 978-0-660-37468-0

Disclaimer

This is not a legal document. It only provides general information for your convenience. Family law can be complex. You are encouraged to seek advice from a legal adviser to better understand your rights and responsibilities as well as the rights of your children.

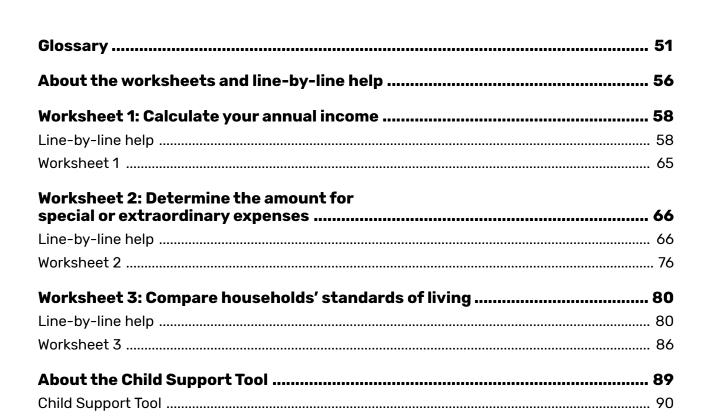
This guide has examples of ways to deal with a variety of situations. Please note that these are only examples and that you may encounter other situations.

All the child support amounts shown in the examples are based on the amounts and rules in effect when this guide was produced.

Also note that the terms used in this guide may not be exactly the same as what is used in the law or in your existing order or agreement. This is because provinces and territories may use different terms or because some of the legal terms were simplified for the purpose of this guide.

Table of Contents

Before you start	5
About this guide	7
About the Federal Guidelines	8
Child support agreements and orders	8
Special circumstances	9
Who can help?	9
Related issues	10
For more information	11
How to use this guide	13
Steps	13
Worksheets	13
Child Support Tool	14
Other tools to help	14
Step 1: Determine which guidelines apply	15
Step 2: Determine the number of children requiring support	19
Step 3: Determine the parenting time arrangement	23
Step 4: Find the right table	27
Step 5: Calculate annual income	29
Step 6: Find the table amount	35
Step 7: Determine if there are special or extraordinary expenses	41
Step 8: Determine if there is undue hardship	45
Additional information	49
Child support is the right of the child	49
Changing an agreement or order	49
Provincial child support services	49
Enforcing support	50
Who you need to notify about changes	50
If you have more questions	50



Before you start

The Divorce Act (Act) and the Federal Child Support Guidelines (Federal Guidelines) changed on March 1, 2021. This guide reflects these changes. The biggest difference is that the Act and the Federal Guidelines no longer use the terms "custody" and "access." They now use "parenting" terminology (such as "parenting time") to describe where the children will live and how decisions about them will be made. If your order refers to "custody" or "access," please read the glossary at the end of this guide to help you understand the changes. Please note that there are no changes to the child support rules to calculate the amount of child support.

Going through a separation or divorce can be very difficult, both emotionally and financially. You may feel overwhelmed about some of the decisions that you may need to make, like how you will divide your house and shared possessions, whether spousal support is needed, where your children will live, or how much financial support is needed for your children.

You may also be feeling anxious or frustrated about your financial situation. Money you once shared as a couple must now be used to cover the expenses of two households. Instead of sharing household expenses, you may each have to pay for your own housing, utilities (like telephone and electricity), groceries, transportation and other necessities of life. This may increase concerns about how you will take care of your children financially.

You may feel angry or sad about the breakup of your relationship. Working together to make practical arrangements that are in the best interests of your children may seem difficult at this point.

Knowing about your rights and responsibilities can help you make good decisions about your family. It can also help you work together to make those decisions. Your family's situation may have changed, but you are still parents and your children still need your love and support.

Your children have a legal right to financial support from both parents and you both have a legal responsibility to provide this support. Those rights and responsibilities do not end with divorce or separation. The goal of this guide is to help you make child support decisions that will help ensure that your children continue to benefit from financial support from both of you after your separation or divorce.



When you are making decisions about how to take care of your children after your separation or divorce, it is important to keep their best interests in mind. The changes taking place in your family are confusing and stressful for them too. It is important that your children not get caught in the middle. You need to protect them as best you can from any financial hardship that may result from a separation or divorce.

If you're worried about safety

If you or your children have been abused or feel unsafe around the other parent, you need to put safety first and should seek help. Children who are abused can have long-term physical or mental health problems. This is also true for children who see or hear abuse between other family members. Children are often far more aware of one parent abusing the other than their parents realize.

If you're concerned about your safety or your children's safety, you may want to read Section 6 in <u>Making Plans:</u>

<u>A guide to parenting arrangements after separation or divorce</u>. Making Plans will also refer you to other helpful resources.

If you or someone you know is in immediate danger, call 9-1-1 or your local police.

About this guide

This guide has general information, instructions and worksheets, as well as other tools to help you make decisions about child support when you separate or divorce.

The guide is based on the <u>Divorce Act</u>. More specifically, it is based on the <u>Federal Child Support Guidelines</u> (Federal Guidelines), which are regulations under the <u>Divorce Act</u>.

You can find many
of the documents referred
to in this guide
on the Department of
Justice Canada's Family
Law webpages at
www.family.justice.gc.ca.

The Divorce Act is the federal law that sets out the rules for legally ending a marriage.

The guide uses parenting language such as parenting time. Your order or agreement may include terms such as "custody" and "access," especially if it was made before March 1, 2021. You may want to read the glossary in this guide to help you understand the changes.

<u>Parenting time</u> is the time that children spend in the care of one of their parents, whether or not the child is physically with the parent (for example, it includes time when children are attending school).

In this guide:

"you" generally means both you and the other parent

"child support" means money that one of you may have to pay to the other to continue supporting your children financially following your separation or divorce

"paying parent" means the parent who pays support

"receiving parent" means the one who receives support

It is important to know that there are also provincial and territorial child support guidelines. The guidelines that apply to you depend on your situation. This guide will help you figure out which guidelines apply to you. The child support laws in most provinces and territories are much like the Federal Guidelines or they may only have minor differences (except in Quebec, which has its own child support model). Many of them may refer to "custody" and "access" or use other language about parenting. Even if provincial or territorial guidelines apply in your situation, you may still find this guide helpful.

About the Federal Guidelines

The Federal Guidelines are a set of rules and tables used to determine child support when parents divorce. They are the law. Their main goals are:

- to establish a fair standard of support for children so that they continue to benefit from both parents' incomes after the separation or divorce
- to reduce conflict and tension between parents by making the calculation of child support more objective
- to ensure that parents and children in similar situations are treated the same
- to make the legal process more efficient and encourage settlements by giving courts and parents guidance about child support

Child support agreements and orders

When relationships end, many parents agree on how they will deal with child support without going to court. It is generally best for everyone, especially children, when parents can agree. Asking a judge to make the decisions can be costly, time-consuming and stressful for families.

It is a good idea to put your child support agreement in writing so that you can remember what you agreed to. You are encouraged to work out a child support agreement together. This guide can help you to figure out a child support agreement that will work best in your situation. It can also give you an idea of how much support a judge would likely order under the Federal Guidelines.

If you cannot agree or if you want to have your agreement put into a court order, either or both of you can apply to go to court to get a child support order.



An **agreement** in the context of child support means that you and the other parent come to a common understanding about your child support arrangements. The laws in your province set out how to make this agreement legally binding so that you both have to follow it.

A **consent order** means an order a judge will make once both parents agree on certain issues.

A **court order** is a written decision made by a judge. Parents must follow what the court order says.

Special circumstances

An order or written agreement could include special provisions that benefit your children directly or indirectly. For example, one of you might give your share of the family home to the other without compensation so the children won't have to move. You or a court would need to consider special circumstances like this to make sure the amount of child support is fair and reasonable. If applying the Federal Guidelines would result in a child support amount that is not fair in your circumstances, you or the court may decide on a different child support amount.

Who can help?

There are many people who can help you reach an agreement on child support issues. For example, mediators, legal advisers and accountants often work with parents. Also, every province and territory offers services for separating or divorcing parents. Some of these provincial and territorial <u>family justice services and programs</u> are listed on the Family Law pages of the <u>Department of Justice Canada</u> website. You may find others on the website of your <u>ministry of justice</u>.

A **mediator** is a third party who helps parents agree on issues related to separation and divorce, such as child support.

A **legal adviser** is a person who is qualified in a province to give legal advice to someone or represent them in court. This can be a lawyer and in some provinces may include other professionals.

Family justice services and programs are public or private services and programs that help people dealing with issues arising from separation and divorce.

Family law issues can be complex. A legal adviser can give you legal advice about all the different factors that are important in your situation. The decisions you make and how your order or agreement is written can also have an impact on your taxes and what benefits you can claim. When you are trying to agree on child support or want to go to court to deal with certain issues, it is important to speak with a legal adviser to make sure you understand:

- your legal rights and responsibilities, and the rights of your children
- your parenting responsibilities
- the options for resolving differences between you and the other parent
- how the court system works
- how family dispute resolution processes such as negotiation, <u>mediation</u> and <u>arbitration</u> work

Family dispute resolution process means an out-of-court process that parties can use in a family law dispute to attempt to resolve any issues in dispute. There are many types of family dispute resolution processes, for example: negotiation, mediation, collaborative law, and arbitration.

Making
Plans: A guide to
parenting arrangements
after separation or
divorce has more
information on different
ways to resolve issues
without going
to court.

Some provinces and territories have referral services that offer a consultation with a legal adviser for free or at a reduced price. To see a list of services available in your area, visit the <u>Department of Justice Canada's Family Law pages</u>. You may also wish to contact your local legal aid office to see if you qualify for legal aid. You can search the Internet for legal aid in your city or area—for example, search "legal aid" and the name of your city or town.

Finally, you may want to talk to a family member or a friend you trust about how you feel. Someone who has gone through similar situations may have suggestions to help you cope with your divorce or separation.

Related issues

As parents, child support is just one issue you need to think about when you separate or divorce. You also need to consider issues like <u>parenting time</u> and decision-making responsibility, <u>spousal support</u> and how you will <u>divide property</u>. The decisions you make about these issues could affect how you calculate child support.

The <u>Family Law</u> pages of the Department of Justice Canada website have some general information that may help you. For example, there are three online tools to help you make decisions about parenting and set up a parenting plan that will work for your family. These are:

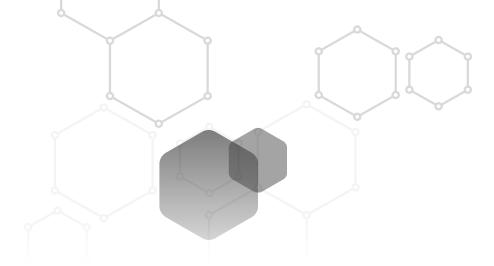
- Making Plans: A guide to parenting arrangements after separation or divorce
- Parenting Plan Checklist, which highlights some practical issues to consider to make sure your parenting plan is workable
- Parenting Plan Tool, which has some sample clauses you can use in your parenting plan

A <u>parenting plan</u> is a written document that describes how parents not living together will care for and make important decisions about their children in both homes.

If you are creating a parenting plan or have already created one, you may want to keep it with your child support agreement. It is a good idea to keep all documents relating to your children together.

There are also some tools that may help your children understand and cope with your separation or divorce, including:

 a publication for children called <u>What happens next? Information for kids</u> about separation and divorce Making Plans
A guide to parenting arra



For more information

If you have questions this guide doesn't answer, you can find more information on the Department of Justice Canada's Family Law webpages at www.family.justice.gc.ca. You can also call the Department's Family Law Information Line at 1-888-373-2222 or email your questions to infofam@justice.gc.ca.

It's important for you to know that officials of the Department of Justice Canada cannot give legal advice to the public. This means officials cannot tell you how the law would apply in your particular case, interpret court decisions, or tell you what steps you should take based on the specific facts of your case. Officials can only give members of the public general legal information. If you need legal advice about your rights and obligations or a legal opinion on your specific situation, you may wish to consult with a legal adviser.

Other Government of Canada websites offer information on issues that you may have to deal with when you separate or divorce. For example, separation or divorce could have an impact on your taxes. You may want to visit the <u>Canada Revenue Agency</u> website or call their information line at 1-800-959-8281 for more information about the tax consequences of separation and divorce.

You can also contact a provincial or territorial public legal education and information (PLEI) organization. PLEI organizations give information to the public about many different areas of law, including family law. To see a list of these services, visit the <u>Department of Justice Canada's Family Law webpages</u>.



Parents who have or are applying for a *Divorce Act* order have certain duties under the Act.

1. Best interests of the child

If you have a parenting order from a court setting out parenting time or parents' decision-making responsibilities, or if you have an old custody order (from before March 1, 2021) under the *Divorce Act*, you have a duty to act in your child's best interests.

2. Protection of children from conflict

If you are involved in any court proceedings under the *Divorce Act*, you have a duty to protect your children from conflict to the best of your ability. This means that you should, for example, avoid discussing the details of your legal case with your children.

3. Family dispute resolution process

The *Divorce Act* says that you must try to resolve disputes through a family dispute resolution process, like mediation, as long as it is appropriate. Family dispute resolution can be faster, less expensive and more collaborative than court processes.

Family dispute resolution isn't appropriate in all cases. For example, if there has been family violence and there are ongoing safety issues or concerns, it might be best to speak to a legal adviser about your different options.

4. Complete, accurate and up-to-date information

Courts need complete, accurate and up-to-date information to make orders best suited to each individual family. This means you will need to give all information required, and ensure the information is accurate and up to date. For example, courts must have parents' income information to determine fair and accurate child support amounts. It is in children's best interests to give all necessary information as soon as it is required.

5. Duty to comply with orders

You must follow court orders. Not following your court orders can lead to serious legal consequences. The court makes an order that it has determined is in the best interests of the child. There may later be a change in your life or in your children's lives that the court order didn't foresee. If you feel that your court order no longer fits your situation or that of your children, you should go back to court to have the order changed to reflect the new situation.

How to use this guide

Steps

The Federal Guidelines include various rules to help you calculate child support. In this guide, these rules have been divided into eight steps to make it easier for you to apply them. The eight steps are:

- Step 1: Determine which guidelines apply
- Step 2: Determine the number of children requiring support
- Step 3: Determine the parenting time arrangement
- Step 4: Find the right table
- Step 5: Calculate annual income
- Step 6: Find the table amount
- Step 7: Determine if there are special or extraordinary expenses
- Step 8: Determine if there is undue hardship

It is possible that not all steps will apply to your situation. For example, Step 7 may not apply if there are no special or extraordinary expenses. Step 8 may not apply if there is no undue hardship. But you may still find it useful to read these sections.

Each step will help you understand how to apply the Federal Guidelines to your specific situation. When going through the steps, you will need to ask yourselves some questions to determine how you prefer to deal with certain issues. You will also need to make decisions based on choices explained in the various steps. In Steps 5, 7 and 8, you may also have to do calculations.

There are examples showing how each step could apply.

Worksheets

The guide includes worksheets to help you with the calculations in Steps 5, 7 and 8:

Worksheet 1 to calculate income in Step 5

<u>Worksheet 2</u> to work out the amounts for special and extraordinary expenses in Step 7

Worksheet 3 to help compare standards of living described in Step 8

Line-by-line help for each worksheet is also provided.

These worksheets are at the end of the document. You may want to print the worksheets that you need and fill out the parts that apply to your situation.



Child Support Tool

The guide also includes a Child Support Tool to help you compile the information as you go through each step, including the results of any calculations you make.

This tool also provides information and tips that you may find useful in setting up your child support agreement.

The Child Support Tool is meant to be used while you go through the different steps. You may want to print the tool and insert your information directly in it. At the end of each step, there is a recap that will remind you to include your information in the tool.

Child Support Tool

Seet of principle and provide and furthers of residence

1. Seet of principle and provide and furthers of residence

Principle and anomaly and principle and anomaly and anomaly a


If you fill out the worksheets and the Child Support Tool, it is a good idea to keep them with all your other documents relating to arrangements you made for your children.

Other tools to help

You can find other tools to help you calculate child support on the Department of Justice website, including:

- Child Support Online Look-up to find an amount of child support set out in the tables
- Simplified Child Support Tables for each province and territory

Other tools may become available. When they do, you will find them in the <u>Family Law webpages</u> of the Department of Justice Canada website.



In this first step, you will determine if federal, provincial or territorial laws apply in your situation.

In Canada, the federal, provincial and territorial governments share responsibility for family law. Some child support guidelines are under federal law, while others are under provincial or territorial laws.

If you are divorced or have applied for a divorce

The Federal Guidelines apply unless you both live in a designated province. There are three designated provinces: Manitoba, New Brunswick and Quebec. These provinces have made arrangements with the Government of Canada to use their own guidelines in divorce cases when both parents live there.



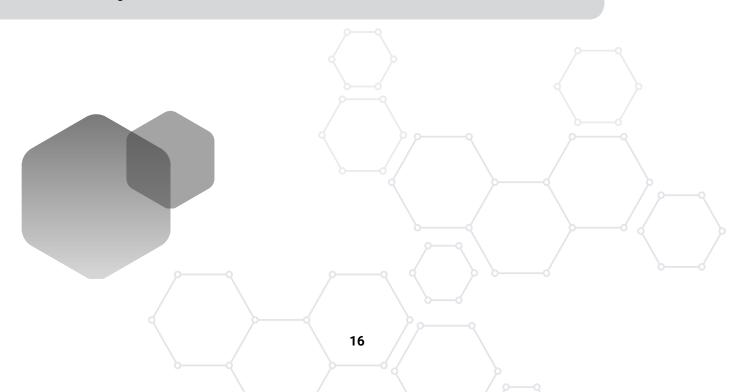
If there is no divorce

No matter where you live in Canada, provincial or territorial guidelines apply if:

- you were never married to each other; or
- you are married and have separated, but neither of you has applied for a divorce.

You may have already dealt with child support issues under provincial or territorial laws before making an application under the *Divorce Act*. You may want to consult a legal adviser to assist you in this situation.

Child support guidelines in most provinces and territories are a lot like the Federal Guidelines (except in Quebec), but there may be some differences. You can find information about provincial and territorial guidelines on the website of your <u>provincial</u> or territorial government.



The chart below may help to clarify which child support guidelines apply in your situation.

If you are divorced or have applied for a divorce and	Then
you both live in any Canadian province or territory other than Manitoba, New Brunswick or Quebec	Federal Guidelines apply.
you both live in Manitoba, New Brunswick or Quebec	provincial guidelines apply.
you live in different provinces or territories, even if one or both are designated	Federal Guidelines apply.
one of you lives in Canada and the other lives in a different country	Federal Guidelines generally apply if you divorce under Canada's <i>Divorce Act</i> . In some cases, the laws of the other country may apply. You may want to consult a legal adviser.

If you and the other parent	Then
were never married to each other and you both live in Canada	provincial or territorial guidelines apply.
are married and have separated but are not divorcing or have already resolved child support under provincial or territorial laws	provincial or territorial guidelines apply.

Cho and Niral

Cho and Niral have decided to end their marriage and get a divorce. They and their two children, Vincent and Isi, all live in Manitoba. Since Manitoba is a designated province and both Cho and Niral live there, Manitoba's child support guidelines apply.

Sacha and Gaby

Sacha and Gaby have been married for 14 years. They have one child, Magda. Things are not going well in their relationship. In fact, they have been living apart for some time. Sacha lives in New Brunswick with Magda. Gaby has moved to Nova Scotia for work. They have decided to divorce. Since they live in different provinces, they apply the Federal Guidelines to determine the amount of support for Magda.



Even if provincial or territorial guidelines apply in your situation, you may still find the information in this guide useful.

Recap

You should now know which child support guidelines apply in your situation. You may want to write this down in your Child Support Tool, in <u>section 2</u>.





Determine the number of children requiring support





This step will help you determine the number of children you will be supporting. This is important because the Federal Guidelines take into account the number of children to establish child support amounts.

The age or the situation of a child may affect the way you calculate child support.

The *Divorce Act* says that you have to support any "child of the marriage." These are children you had together during your marriage, including adopted children, who:

Even if you separate or divorce, you are still parents. And, as parents, it is important that you keep supporting your children, just as you did when the family was still together.

- are under the age of majority and are still dependent; or
- have reached the age of majority but cannot become independent because of an illness, disability or other cause. In many cases, courts consider the pursuit of reasonable postsecondary education to be a valid "other cause."

Age of majority means the age when a child legally becomes an adult in the province or territory where the child lives. Depending on your province or territory, this is 18 or 19. If the child lives outside Canada, the age of majority is presumed to be 18.

Louis and Jocelyn

Louis and Jocelyn have four children:

- Sam is 16
- Tom is 14
- The twins, Theo and Camille, are 20

Louis and Jocelyn are divorcing. They have established that the Federal Guidelines apply to their situation. They now need to determine which of their children are "children of the marriage"—that is, which ones are dependent and need their financial support.

Tom and Sam are both under the age of majority and are still dependent. Louis and Jocelyn have an obligation to support them.

Theo is married and working full-time. He is independent and is not entitled to support.

Camille is pursuing post-secondary education full-time in another province. She lives on campus, and both Louis and Jocelyn have been paying her tuition and living expenses. Louis and Jocelyn agree that she still depends on them and that they will continue to support her financially after the divorce until she graduates.

Acting in place of a parent

If either of you has been acting as a parent to the child of your spouse or partner—for example, some step-parents are in this situation—you or a court may decide that you should pay support for that child. Either you or the court would consider the duty of any other person to support the child before deciding on an appropriate child support amount.

Kay

Kay has always been very close to her stepson, Emile. She helped raise him since marrying Emile's father, Norman, nine years ago. Emile was then two years old. He is now 11.

Her marriage to Norman has fallen apart and they decide to divorce. But Kay is still very attached to Emile. She does not want him to suffer financially from her break-up with Norman. She and Norman agree that she did act in place of a parent to Emile and that she will pay child support for him. Emile's birth mother, Sarah, is also paying child support for Emile each month. Kay and Norman know that they should take this into account in working out the appropriate amount of child support. They decide to ask a legal adviser to help them.

Child at or over the age of majority

The Federal Guidelines set out specific rules for calculating support for a child under the age of majority. For a child at or over the age of majority, you can use the same rules. Or, if you find that this approach is not appropriate, you may agree to base the amount of support for an older child on:

- the child's needs, means and other circumstances
- the ability of each of you to contribute financially

The age of majority is 18 years in Alberta, Manitoba, Ontario, Prince Edward Island, Quebec, and Saskatchewan.

The age of majority is 19 years in British Columbia, New Brunswick, Newfoundland and Labrador, the Northwest Territories, Nova Scotia, Nunavut, and the Yukon.

George and Anne

George and Anne are getting a divorce. They decide to use the family justice services offered by their provincial government and try mediation to come up with an agreement about the support of their 20-year-old daughter, Claire.

During their mediation sessions, they determine that Claire still depends on them and that they should continue to support her while she pursues post-secondary education. They decide that the rules for a child under the age of majority are not appropriate in their situation. Instead, they look at Claire's needs, means and other circumstances, as well as their own financial ability to contribute. They agree that some of Claire's financial needs can be covered by the Registered Education Savings Plan they set up for her and by student loans she receives, as well as by some of the money she earns working part-time.

With the help of the mediator, they then set up an appropriate child support agreement based on the ability of each of them to contribute financially to support Claire.

Recap

You have determined:


- · how many children require support
- how many of those are children for whom one of you acted in place of a parent
- how many of those children are under the age of majority
- · how many of those children are over the age of majority
- whether support for children over the age of majority will be based on:
 - the rules for children under the age of majority
 - on the means, needs and other circumstances of the child and the ability of each of you to contribute financially

You may want to put the number of children requiring support into <u>section 3</u> or <u>section 10</u> of your Child Support Tool, as applicable.

Remember, your obligation to support your children financially does not automatically end because they have reached the age of majority.

Step 3

Determine the parenting time arrangement



This step will help you determine what kind of parenting time arrangement you have for child support purposes. You need to go through this step because the type of parenting time arrangement you have can affect the way you calculate child support under the Federal Guidelines.

The Federal Guidelines use the following three terms to describe parenting time arrangements: "majority of parenting time," "split parenting time" and "shared parenting time." For child support purposes, these terms refer to the time the child spends with each parent. They do not refer to who has responsibility to make major decisions about the child.

These terms may be different from the ones found in your parenting order or agreement. For example, your order or agreement may use terms such as "custody," "parenting schedule" or "residential schedule." Even if the terms are the same, they may have a different meaning.

Please read the descriptions below carefully to find out which one fits your situation best.

Majority of parenting time

You have the majority of parenting time if your child spends more than 60 percent of the time with one of you over the course of a year.

Maria and Pedro

Maria and Pedro have decided to divorce. Their children, Christine and Manuel, are having a hard time coping with the idea. They are afraid of the changes it will mean in their lives.

Maria and Pedro want to protect their children as much as possible. They agree that it will probably be better for Christine and Manuel to continue living in the family home with Maria. It is closer to their school and friends than the new place Pedro plans to move to. The children will spend a fair bit of time with Pedro, too, especially on weekends and holidays. But Maria and Pedro calculate that, over the entire year, the children will spend 65% of the time with Maria and 35% of the time with Pedro. This means that Maria will have the majority of parenting

time for child support purposes, although they have decided that they will have joint decision-making responsibility. Pedro will pay support.

Split parenting time

You split parenting time of your children if:

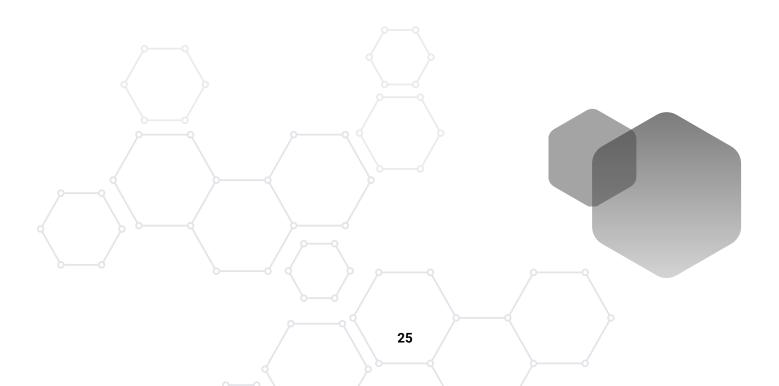
- you have more than one child; and
- you each have the majority of parenting time with at least one of the children.

Bill and Janet

Bill and Janet have decided to go their separate ways and get a divorce. They are having a hard time agreeing on the parenting arrangements for their three children. But there is one thing they do agree on—that it is important to put their children's best interests first.

They both realize that their oldest child, 15-year-old Marc, is particularly close to Bill. After discussing the issue with Marc, they all agree that it will be best for Marc to spend the majority of the time with his father. With the help of a mediator, Bill and Janet are also able to agree that the two youngest children, three-year-old Caroline and five-year-old Albert, will spend the majority of the time with Janet.

In other words, Marc will spend more than 60% of the time with Bill while Caroline and Albert will spend more than 60% of the time with Janet over the course of a year. This means that Bill and Janet will each have the majority of parenting time with at least one of the children. They have a split parenting time arrangement.



Shared parenting time

You share parenting time if your children spend at least 40 percent of the time with each of you in a year.

Malia and Emma

Eight-year-old twins Malia and Emma are very worried. They have just found out that their dad, Raoul, and mom, Lily, have decided to divorce and live in separate homes. Malia and Emma wonder where they will live. They are afraid that if one of their parents lives in a different house, they will hardly ever see that parent again. This happened to one of their friends at school.

Raoul and Lily listen to their children's concerns. They assure Malia and Emma that they both love them very much and will always be their parents. They also explain that the children will get to live in two houses.

Lily and Raoul have a number of discussions and take a close look at their family's situation to come up with a plan that is workable and best for Malia and Emma. They explain to Malia and Emma that they will spend alternate weeks with each parent. They will spend one week with mom, and they will spend the next week with dad. The schedule will vary a bit sometimes. For example, in the summer, Malia and Emma will spend a complete month with each parent. But they should not worry. Mom and dad will work together to ensure that their decisions are in Malia's and Emma's best interests.

Since Malia and Emma spend at least 40% of the time with each parent, Raoul and Lily have a shared parenting time arrangement for child support purposes.

Other arrangements

It is possible that you will have different parenting time arrangements for each child of the marriage. If that is the case, figuring out child support could be more complex and you may want to talk to a legal adviser to help you with your specific situation.

Recap

You should now know the type of parenting time arrangement that best describes your situation. You may want to add this information to section 4 of your Child Support Tool.

Remember, the terms used here are for child support purposes. You may use different terms in your parenting agreement. You may find it helpful to read the publication <u>Making Plans:</u>

A guide to parenting arrangements after separation or divorce. It has information on different types of parenting arrangements and terms that may be used.



The Federal Guidelines have <u>child support tables</u> for each province and territory. In <u>Step 1</u>, you determined that the Federal Guidelines apply to you. In this step, you will determine which table in the Federal Guidelines applies in

your situation.

The tables set out basic child support amounts that depend on the income, the number of children, and the province or territory of residence. There is a separate federal table for each province and territory. That is because the child support amounts in the tables are based partly on provincial and territorial tax rules. Since provincial and territorial tax rules are different, so are the table amounts.

Remember,
if you are divorced
or divorcing and you
both live in a designated
province, you must refer to
the provincial guidelines.
The Federal Guidelines
apply in all other
divorce cases.

Use the chart below to see which table applies. In some cases, you may need to use more than one table.

If	Then
you both live in the same province or territory	use the table for that province or territory.
you live in different provinces or territories and one of you has the majority of parenting time and the other parent must pay support	use the table for the province or territory where the paying parent lives.
you live in different provinces or territories and you share or split parenting time	use the tables for both provinces or territories where you reside to determine what you would each pay to the other parent.
one of you lives outside Canada	use the table for the province or territory where the parent in Canada lives. The laws of the other country may apply in some cases. You may want to consult a legal adviser. You may also find information relating to interjurisdictional support useful.

The rules in provincial and territorial child support guidelines may be a bit different from those in the Federal Guidelines. But all of them, except for Quebec, use the federal tables, so the basic amounts are the same.

Recap

You have now determined which table (or tables) applies in your situation. You may want to write down this information in <u>section 5</u> of your Child Support Tool.

Step 5

Calculate annual income



This step provides information about how you calculate income for child support purposes. You can use <u>Worksheet 1</u> to help you do the various calculations.

Calculating the income on which to base child support can be complicated, especially if you are selfemployed or your income fluctuates a lot. It may be a good idea to get help from a third party such as an accountant or a legal adviser.

Whose income is needed?

In some situations, only the income of the paying parent will be required. In other cases, both parents' incomes will be needed. When information about your income is required, you have a legal obligation to provide it.

You will need to calculate **both** of your incomes if:

- you split or share parenting time
- one of you is the parent and the other <u>acted in the place of a</u> <u>parent</u> to the child
- there are special or extraordinary expenses
- either of you has claimed undue hardship
- your child is at or <u>over the age of majority</u> and the way you decided to calculate child support is different from the way you would calculate it if the child were under the age of majority

Even if you only need to calculate the paying parent's income in your situation, you both have an obligation to support your children. The receiving parent is also expected to help support the children financially based on their capacity to pay.

If the paying parent earns more than \$150,000 per year, you *may* need to calculate both incomes. The Federal Guidelines provide two options:

- 1. You can use the tables to determine the child support amount for the first \$150,000. Then add the percentage listed in the tables for the portion of income over \$150,000. If you choose this option, you would only need to calculate the paying parent's income.
 - or
- 2. You can use the tables to determine the child support amount for the first \$150,000. You can then determine an amount for the portion of income over \$150,000 by looking at the condition, means, needs and other circumstances of the child and the financial ability of each of you to contribute. If you choose this option, you would need to calculate both incomes.



In some cases:

- You may need to calculate your child's income—for example, if the child is over the age of
 majority and you are taking his or her financial means into consideration to determine a child
 support amount.
- You may need to calculate the **income of every member of both households** to compare the standards of living if either of you is claiming undue hardship.

Information needed to calculate income

If your income is needed to calculate a child support amount, it is important to provide complete and up-to-date income information, including:

- your income tax returns for each of the three most recent tax years
- the notices of assessment and reassessment from the <u>Canada Revenue Agency</u> for each of the three most recent tax years

Depending on your situation, you may also need to share other income information such as:

- your most recent statement of earnings or pay slip, or a letter from your employer stating your salary or wages
- your corporation's financial statements if you are self-employed or if you control a corporation
- information on income you received from employment insurance
- information on income you received from workers' compensation
- information on income you received from disability payments
- information on income you received from social or public assistance
- details of any business partnerships
- copies of any applicable trust settlement agreements, along with the trust's three most recent financial statements
- information about your corporation's pre-tax income if you are a shareholder, officer or controller of a corporation

In all cases, you must give the other parent copies of any documents you give to the court. If you live in Canada or the United States, you must provide the documents within 30 days of the application being served. If you live outside of Canada or the United States, you must provide the documents within 60 days of the application being served.

If you don't provide complete and up-to-date income information and your case goes to court, a judge can:

- order you to provide the information
- impose a penalty—for example, the judge may order you to pay the legal costs of the other parent, which can be very expensive
- "impute" the income—in other words, the judge may add an amount to set an income that is more appropriate in your circumstances

How to calculate income

Under the Federal Guidelines, you can do one of the following:

- 1. Agree in writing about your annual income.
 - If you both agree on an amount and you need to go to court with your case, a judge may use that amount to calculate child support if the amount seems reasonable, based on the documents required and rules found in the Federal Guidelines.
- 2. Apply the specific rules set out in the Federal Guidelines.

Under these rules, the total income shown on line 15000 (150 for 2018 and prior years) of your most recent income tax return or your notice of assessment is a good place to start.

The way you calculate income for child support purposes may be different from the way you would calculate income for tax purposes.

You may need to adjust your income if, for example:

- · your income varies a lot from year to year
- you received a one-time payment, such as a bonus
- you live in another country where tax rates are very different
- you pay or receive spousal support

<u>Worksheet 1</u> shows you how to adjust your income under the Federal Guidelines. The <u>instructions</u> <u>for the worksheet</u> give more information on how to calculate income in a variety of situations.

The Federal Guidelines use gross income* because it is considered a fairer reflection of income. Net income allows many discretionary deductions that can make it difficult to set fair support. Also, the child support amounts found in the federal tables already account for taxes.

*Gross income is a person's income before taxes and deductions.

Additional Information

Imputing income

In some cases, the amount of income shown on line 15000 (150 for 2018 and prior years) of a tax return or notice of assessment may not be an accurate indication of available income.

In cases that go to court, a judge may need to increase the income amount in order to calculate an appropriate child support amount. This is called "imputing" income. It may happen if, for example:

- you are deliberately underemployed or unemployed (unless the reason is related to the care of a child, health or the pursuit of reasonable education)
- you do not have to pay income tax
- you do not provide accurate and up-to-date income information
- you live in a country where income tax rates are a lot lower than Canada's
- you get a large portion of your income from dividends, capital gains or other sources with a lower tax rate
- you are, or will be, receiving income or other benefits from a trust

Continuing obligation to provide income information

If your income was used to determine a child support amount in an order or agreement, you must continue to provide income information if the other parent asks. A request for income information must be made in writing and may be made only once a year.

It is also important that you keep each other informed of any changes to your income. This is to ensure that you are paying the right amount of support—not more, not less—based on accurate income information. This is also to ensure that your children continue to benefit from both incomes, even if the family is no longer together. A court could order you to make retroactive child support payments if, for example, you do not inform the other parent of changes to your income. So even if you are not specifically asked or ordered to provide your updated income information, it is recommended that you do so.

Please note that you may also need to provide your income information to a provincial child support service, if applicable. Provincial child support services are administrative services that can adjust child support based on updated income information.

Carl and Jade

When Carl and Jade split up two years ago, they agreed that they would share parenting time of their two children, Francis and Alice. At that time, Carl's income was higher than Jade's, and they agreed in writing that Carl would pay child support to Jade. Their written agreement also required both Carl and Jade to share their income information every year.

Recently, the company Carl works for had to downsize. Luckily, Carl was able to stay with the company, but his salary was reduced.

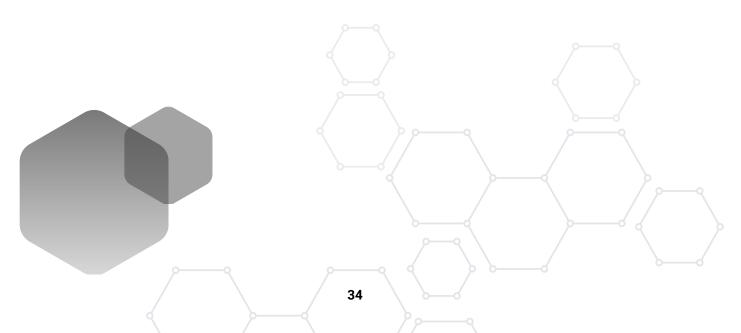
Carl is afraid that he will no longer be able to pay the child support amount. He raises the issue with Jade. They both agree to change their child support agreement based on Carl's new income information.




Recap

You have now determined whose income is required and you have calculated the necessary incomes.

You may want to copy the results in <u>section 6</u> of your Child Support Tool. If you used <u>Worksheet 1</u> to calculate your income (or any other means), it is a good idea to attach it to your Child Support Tool. You may also want to include additional information in <u>section 14</u> of that tool about your continuing obligation to provide income information.







You have now determined how many children are being supported (<u>Step 2</u>), what table or tables you need to use (<u>Step 4</u>), and what income the amount of child support will be based on (<u>Step 5</u>).

Step 6 explains how to find the table amount that matches your income and the number of children being supported.

You can use the tables in the <u>Federal Guidelines</u> or you may find it easier to use the <u>Simplified Tables</u> or the <u>Online Look-up</u>. The Department of Justice Canada created the simplified tables and the Online Look-up to make it easier to estimate a child support amount. The tools can be found on the Family Law webpages at <u>www.family.justice.gc.ca</u>. However, the tables in the Federal Guidelines are the only official tables.

The basic child support amount generally depends on your parenting time arrangements.

The amount in the table is the starting point. As will be explained in <u>Step 7</u> and in <u>Step 8</u>, there may be an additional amount if there are special or extraordinary expenses or the amount may change if there is undue hardship.

Majority of parenting time

Use the federal table for the province or territory where the paying parent lives. On that table, find the amount of support that matches the paying parent's income and the number of children being supported.

Charles and Brigitte

When Charles moved to Manitoba for a new job, his wife, Brigitte, decided to stay in Ontario with their three children. Their marriage had been in trouble for a while, and after a year of living apart, they decided to divorce. They agreed that the children should continue living in Ontario with Brigitte and that Charles would pay child support based on the federal tables. Since Charles and Brigitte live in different provinces, they use the federal table for Manitoba, where Charles lives, to determine the basic amount of child support.

Charles earns \$45,000 per year. The table shows that the basic amount of child support for three children based on that income is \$848 per month.

Split parenting time

You will each need to check the table for the province or territory where you live to find out how much support you would pay for the children that are with the other parent for the majority of parenting time.

Once you have found the table amount that you would each pay, subtract the lower amount from the higher amount.

Raj and Isha

Raj and Isha have three children: a 14-year-old daughter named Dhara, a 12-year-old son named Ajay, and a 10-year-old son named Amir. The entire family was living in Prince Edward Island. But when Raj and Isha decided to divorce, Isha accepted a job in Nova Scotia.

Dhara is a very talented musician and wants to make that her career. Raj and Isha decide that she would have better access to the training she needs in Halifax. So they agree that Dhara will move to Nova Scotia and live with Isha. They also agree that Ajay and Amir will stay in Prince Edward Island with Raj. In other words, Isha will have the majority of parenting time with one child, Dhara, while Raj will have the majority of parenting time with two children, Ajay and Amir, for child support purposes.

They use the table for Nova Scotia to find out how much support Isha would have to pay for the two children living with Raj. It shows that, based on her income of \$27,000 per year, Isha would pay \$400 per month.

They use the table for Prince Edward Island to find out how much support Raj would have to pay for the one child living with Isha. It shows that, based on his income of \$23,000 per year, he would have to pay \$160 per month.

Then they subtract the lower amount from the higher amount.

Isha's monthly payment: \$400

Raj's monthly payment: -\$160

Difference: \$240

Isha will pay Raj \$240 per month.



Shared parenting time

If you share parenting time, the rules for calculating child support are a bit different. You need to consider the amount in the tables that each of you would pay for those children if the other parent had the majority of parenting time. But you also need to consider:

- the increased cost of shared parenting time; and
- the condition, means, needs and other circumstances of each parent and child.

If you share parenting time, it does not mean that no child support is needed.

The Federal Guidelines allow some discretion about how to weigh all these factors to determine an appropriate child support amount. Below is just one example of how you may determine a child support amount if you share parenting time.

Kaya and Peter

Kaya and Peter both live in Nunavut. Their relationship is not working and they have decided to divorce. They have agreed to share parenting time for their two young daughters, eight-year-old Paj and nine-year-old Anik. Kaya earns \$25,000 while Peter earns \$35,000 per year.

To determine a support amount, they look at the table for Nunavut to find out the amount each of them would pay to the other parent if the other parent had the majority of parenting time of both children. Based on their incomes, the table shows that Kaya would pay \$407 per month and Peter would pay \$564 per month for two children.

Next, they decide to subtract the lower amount from the higher amount.

Peter's monthly payments: \$564

Kaya's monthly payments: -\$407

Difference: \$157

Kaya and Peter then look at the expenses they each expect to have to pay while the girls are spending time with them. They find that Kaya will have to pay for more expenses than Peter. They agree that it is reasonable and fair for Peter to pay an extra \$20 per month to help cover those expenses because he earns more and can take on a greater part.

They agree that the amount of child support that Peter will pay each month to support Paj and Anik will be \$157 + \$20 = \$177.

Income over \$150,000

The child support tables only show an amount for the first \$150,000 of income. As explained in <u>Step 5</u>, you have two choices for determining how much child support should be paid on the portion of income over \$150,000:

- you can multiply the amount of income over \$150,000 by the percentage shown in the table for the province or territory where the paying parent lives
 or
- you can agree on an additional amount of support based on the condition, means, needs and other circumstances of your children and your financial ability to contribute

Add the table amount for the first \$150,000 of annual income to the amount determined for the portion of income over \$150,000 to get the basic child support amount.

Alex and Marie

Alex and Marie live in Alberta. They have a seven-year-old daughter named Zoe. When Alex and Marie decided to live apart and divorce, they agreed that Zoe would live with Alex and that Marie would pay child support.

Marie earns \$175,000 per year. In Alberta, the basic amount of child support that someone with an income of \$150,000 would have to pay for one child is \$1318.00 per month.

Alex and Marie decide to use the percentage shown in the table for Alberta to determine how much additional support Marie should pay on the portion of income over \$150,000. The percentage for one child in Alberta is 0.84%:

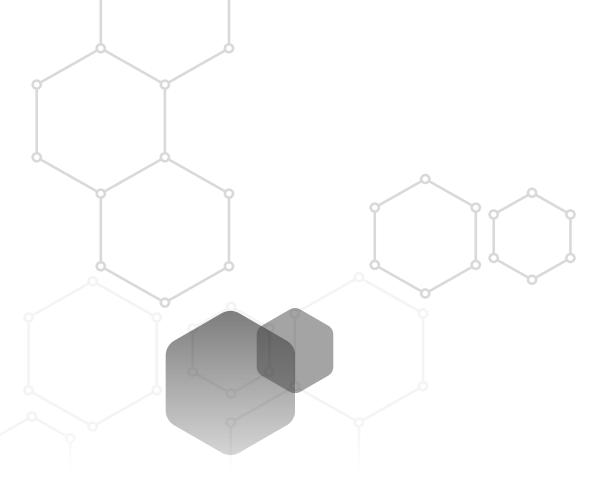
- \$175,000 \$150,000 = \$25,000 (portion of income over \$150,000)
- \$25,000 x 0.0084 = \$210 (support payable on income over \$150,000)
- \$1318 + \$210 = \$1528 (combined total)

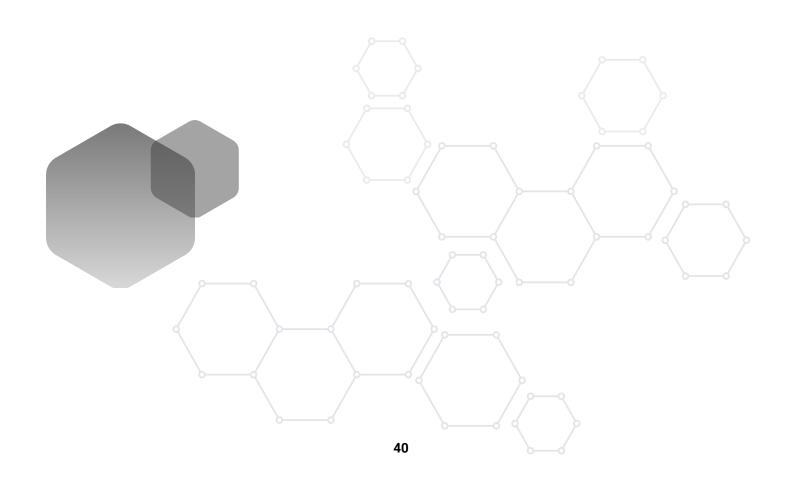
Assuming there are no other expenses, Marie will pay \$1528 per month to Alex to support Zoe.



Recap

You have now determined the basic table amount for the support of your children. You may want to include the relevant information in <u>section 7</u> of your Child Support Tool.





Step 7

Determine if there are special or extraordinary

expenses





Either of you may ask for an amount for special or extraordinary expenses under the Federal Guidelines. As explained in <u>Step 6</u>, the child support tables provide a starting point. You will now need to determine whether there are any special or extraordinary expenses in your situation. If there are, you will need to determine the amount that you should add to the basic table amount. Under the Federal Guidelines, this could happen if one of you has the majority of parenting time or if you split parenting time. If you share parenting time, this

step does not apply. In a shared parenting time situation, the expenses are based on the conditions, means, needs and other circumstances of you and your children and you can use your discretion to determine the amount and how you share the expenses.

You can use <u>Worksheet 2</u> to help you estimate an amount for special or extraordinary expenses and your share of that amount.

What are special or extraordinary expenses?

The Federal Guidelines define "special or extraordinary expenses" as expenses that are:

- necessary because they are in the child's best interests
- reasonable given the means of the parents and the child and in light of the family's spending patterns before the separation

Special or extraordinary expenses are:

- child-care expenses that you may have to pay as a result of a job, an illness, a disability, or
 educational requirements for employment if your child spends the majority of the time with you
- the portion of your medical and dental insurance premiums that provides coverage for your child
- your child's health-care needs that exceed \$100 per year if the cost is not covered by insurance (for example, orthodontics, counselling, medication or eye care)
- expenses for post-secondary education
- extraordinary expenses for your child's primary education, secondary education or any other educational programs that meet your child's particular needs
- extraordinary expenses for your child's extracurricular activities

An expense for education or extracurricular activities is **extraordinary** only if:

- it is more than you can reasonably pay based on your income and the amount of child support you receive
- it is not more than you can reasonably pay, but it is extraordinary when you take into account:
 - your income and the amount of child support you receive
 - the nature and number of educational programs and extracurricular activities
 - the overall cost of the educational programs and activities
 - · any special needs and talents of the child
 - · any other similar factors that are considered relevant

It is best if you agree on which special or extraordinary expenses are reasonable and necessary in your situation. You can even include expenses like university tuition that you expect to have in the future. Keep your children's best interests in mind. If you find it difficult to agree, a third party like a collaborative lawyer or a <u>mediator</u> may be able to help you.

Collaborative lawyers are lawyers who work cooperatively with both parents, and with other professionals, where necessary, to help parents come to an agreement. During the collaborative process, both parents agree not to bring any court applications. There can be an incentive to come to an agreement since, if the collaborative process does not result in an agreement, the parents' lawyers cannot represent them in court and both parents would have to hire new lawyers.

Details to think about

When you are setting up your child support agreement, it is also a good idea to include the particulars of each expense, such as:

- what it is for (for example, hockey, soccer, dance lessons)
- the total cost
- how much you each will contribute to the cost
- the date payments are due
- any other information you think might be relevant

This will help you to avoid misunderstandings and conflict in the future. It will also make it easier to <u>enforce</u> expenses if the need arises. For example, expenses can usually only be enforced when the support agreement or order includes a specific dollar amount for each expense.

Determining an amount and calculating your share

As a general rule, parents share the amount determined for the expenses in proportion to their incomes. But you may agree to share the amount in a different way.

To determine a specific amount for each special or extraordinary expense, you will need to consider any subsidies, benefits or income tax deductions or credits relating to each expense and your eligibility to claim these amounts.

Robert and Dan

Robert and Dan live in British Columbia. They have a 15-yearold daughter named Li. When Dan and Robert decided to live apart and divorce, they agreed that Li would spend the majority of the time with Dan and Robert would pay child support, since Robert has to travel a lot for his job.

Robert earns about \$80,000 per year. The table for British Columbia shows that the basic amount of support that someone with his income would pay for one child is \$765 per month.



Next, Robert and Dan determine special or extraordinary expenses for Li. Li has been taking figure-skating lessons and dreams of becoming a champion. Robert and Dan want to help her follow her dream, but it is expensive. After they take into account any income tax deductions or credits that may apply to this activity, they estimate that it costs them about \$12,000 per year to pay for lessons and rent ice time. They agree that it meets the definition of an "extraordinary expense" for an extracurricular activity and that it is reasonable given their means. Robert and Dan agree to share the expense in proportion to their incomes.

To determine Robert's share of the expense they first add together his annual income of \$80,000 and Dan's annual income of \$75,000 for a total of \$155,000. Next, they divide Robert's income of \$80,000 by the total combined income of \$155,000 and multiply that amount by the annual amount of the expense: $$80,000 \div $155,000 \times $12,000 = 6193.55 . When they divide that number by 12, they find that Robert's monthly share of this expense will be \$516.13.

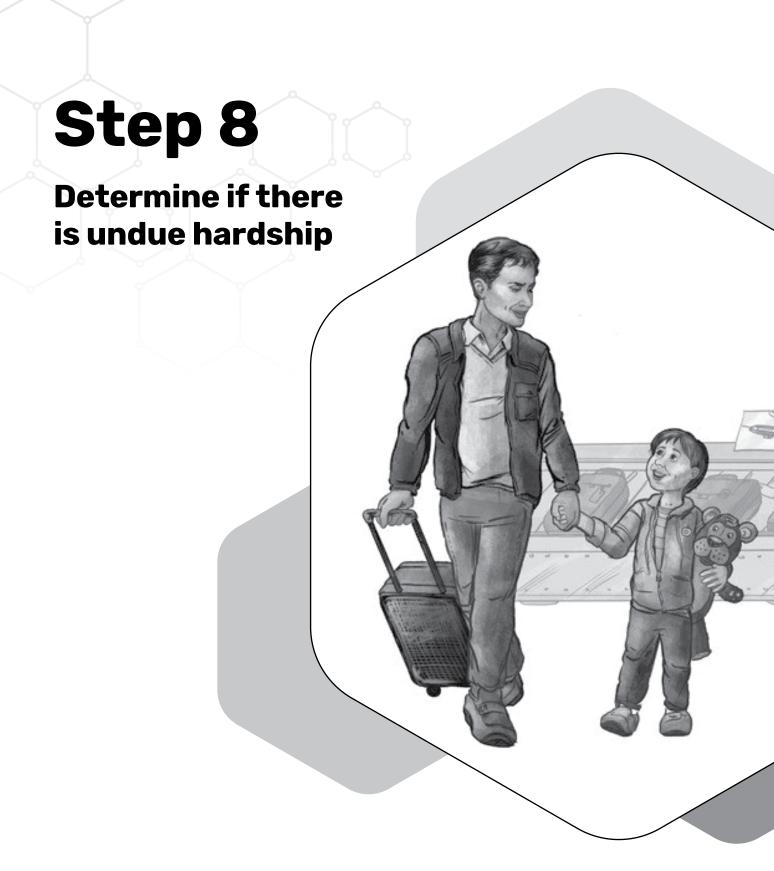
They add that amount to the table amount of \$765 to find the total amount of child support that Robert will pay each month: \$765 + \$516.13 = \$1,281.13.

Recap

You have now determined:

- whether you have special or extraordinary expenses that are necessary because they are in your child's best interests and reasonable in light of your means and those of the child and in light of the family's spending patterns before the separation
- the specific dollar amount for those expenses
- how you will share them

You now need to add the paying parent's share of the special or extraordinary expenses to the basic amount determined in <u>Step 6</u> to find the total monthly amount of child support. You can use sections <u>8</u> and <u>9</u> of your Child Support Tool to make that calculation.



This step will help you figure out whether there is undue hardship in your situation. <u>Worksheet 3</u> can also help you with the calculation you may have to do in this step.

Sometimes the amount of child support determined under the Federal Guidelines, when combined with other circumstances, may create undue hardship for you or your child. If this happens, a different child support amount may be appropriate. Either parent can claim undue hardship.

To prove undue hardship you must show two things:

- 1. That your circumstances would make it hard to:
 - pay the required amount; or
 - support the child on the amount of child support you receive.
- 2. That your household's standard of living is lower than the other parent's household's standard of living.

The Federal Guidelines include a list of circumstances that could cause undue hardship, such as:

- unusually high debts that you reasonably incurred to support the family before the separation or to earn a living
- unusually high costs associated with exercising parenting time with a child
- a legal duty to support a dependent child from another relationship
- a legal duty to support any other person, such as a former spouse or a new spouse who is too ill or disabled to be able to support himself or herself

Please note that there may be other circumstances not listed here that could also be considered to cause undue hardship.

How to compare standards of living

You can use <u>Worksheet 3</u> to compare the standards of living of the two households. This worksheet is based on the standard-of-living test found in the Federal Guidelines. Or, you may decide to use other ways to compare the standards of living of your households if you think it is more appropriate in your circumstances.

If you need to go to court, the judge would likely apply the test found in the Federal Guidelines. The judge would take into account every member of both households. The judge would also consider the income of each household member in order to compare standards of living. To be a member of your household, the person needs to live with you. For example, other members of your household may include:

- your new spouse or common-law partner
- any children living with you, including those of your new spouse or partner
- any person who shares or helps reduce your living expenses (for example, if your mother lives
 with you, she might contribute to pay for food and household bills; or the house may be hers
 and you may be living there without paying rent)
- anyone that you or any of the other persons mentioned above are legally required to support or be supported by

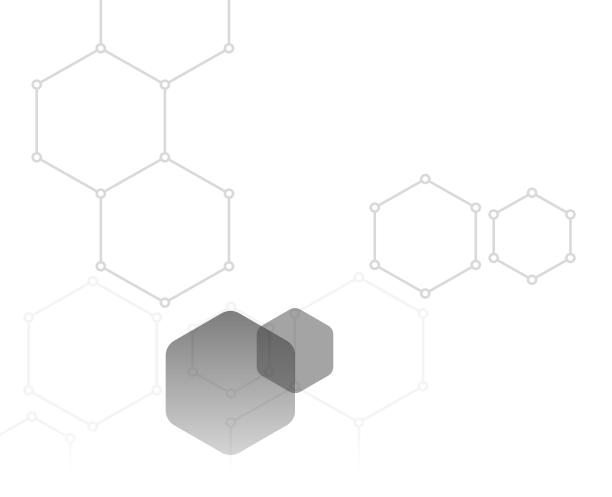
The purpose of the standard-of-living test is to determine which of the two households has a higher standard of living. If the household of the parent claiming undue hardship has a higher standard of living than the other parent's household, the undue hardship claim cannot be accepted and the child support amount should not be changed.

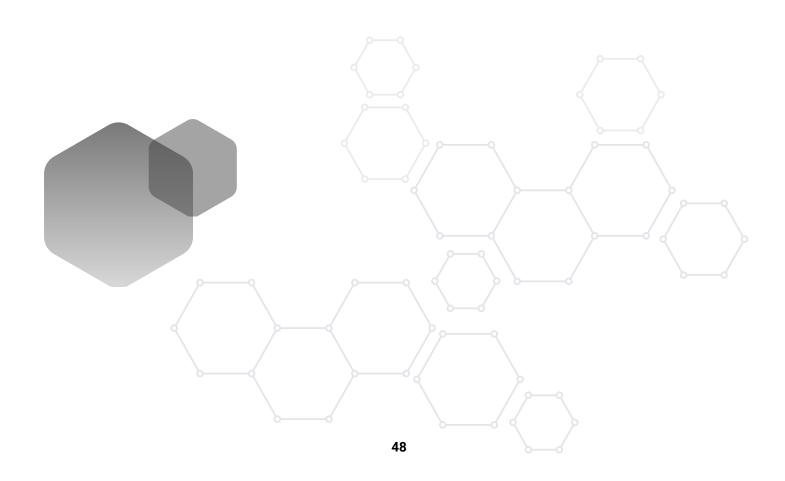
However, if the standard of living is lower in the household of the parent claiming undue hardship, then the undue hardship claim might be accepted and the child support amount could be changed. This amount could be higher or lower than the amount you calculated using Steps 1 to 7. However, this new amount would be based on your incomes alone.

Recap

You have determined whether there are circumstances that create undue hardship for either of you or for your child. You have compared the standards of living in both households.

If you found that the standard of living in the household of the parent claiming undue hardship is lower than the standard of living in the other household, you have to decide whether the amount of child support should be higher or lower and by how much. You may want to copy all this information into <u>section 11</u> of your Child Support Tool.





Additional information

Child support is the right of the child

As parents, you are both responsible for the support of your children and for ensuring that their best interests come first. Even if you separate or divorce, that responsibility continues. It is important for your children that they not be put in the middle of any conflict you may have with each other and that you continue to protect them from hardship.

Once child support is set by an agreement or an order, you both have the legal obligation to comply with the terms of these documents. If you don't pay support, federal, provincial and territorial laws set out a variety of tools to <u>enforce support</u>.

You cannot refuse to pay child support because the other parent will not let you see your children. And you cannot refuse to let the other parent see the children because that parent is not paying child support.

Changing an agreement or order

No support agreement or order can plan for everything that can happen in life. For example, your income may change, or special or extraordinary expenses may not be the same as they were when you first set up your agreement. At some point, you may need to change your support order or agreement to make sure that it remains fair. (See section 13 in the Child Support Tool for additional information.)

You can change a written agreement by yourselves if you both agree to the changes. If you find it difficult to agree, <u>family justice services</u> such as mediation may be able to help you.

If you have a support order from a court, only a judge can change it. A judge can base the revised order on an agreement between you if it seems fair and reasonable in your situation. If there is no agreement, or if your agreement does not seem fair and reasonable, the judge would use the applicable child support guidelines to revise the order.

Provincial child support services

Provincial child support services are administrative services that calculate and/or recalculate child support amounts.

The <u>Department of Justice Canada</u> website has information on where provincial child support services are available and who can use them. You may also find information on the website of your provincial or territorial government.

Some services can only work with court orders, not written agreements.

Enforcing support

The provinces and territories are responsible for enforcing child support. If you need help to enforce an existing support order or a written support agreement, contact your provincial or territorial <u>Maintenance Enforcement Program</u>. You may also find helpful information in the <u>Enforcing Support</u> section on the <u>Department of Justice Canada website</u>.

Who you need to notify about changes

If you are enrolled with a provincial child support service or a <u>Maintenance Enforcement Program</u> in your province or territory, it is important to notify them of any changes to the agreement or order. You can find contact information for the provincial and territorial Maintenance Enforcement Programs and provincial child support services on the <u>Department of Justice Canada website</u>.

If you have more questions

The Department of Justice Canada's <u>Family Law webpages</u> have links to a variety of resources that may help you deal with family law issues, including child support. The webpages also include information about provincial and territorial family justice services, enforcement services and services that refer to legal advisers and <u>Public Legal Education and Information (PLEI) organizations</u>.

You may prefer to ask your questions directly to an information officer. The Department of Justice Canada has a Family Law Information Line at 613-946-2222 (National Capital Region) or 1-888-373-2222. It is important to note that government officials at the Department of Justice Canada cannot help resolve personal legal issues or provide legal advice to members of the public.

If you don't have access to the Internet or if you can't find the information you need, the Department of Justice Canada may be able to help you by providing general information or by telling you where to get the information.

You can also write to the Department at:

Department of Justice Canada 284 Wellington St. Ottawa, ON K1A 0H8

If you prefer to ask your questions by e-mail, you can send them to infofam@justice.gc.ca.

A lawyer referral service or a legal aid office can help you get legal advice—sometimes for no fee or at a reduced fee. You can also contact a provincial or territorial public legal education and information (PLEI) organization. PLEI organizations provide information to the public about many different areas of law, including family law. You can find government-based resources by consulting the Directory of Government-Based Family Justice Services on the Department of Justice Canada's Family Law webpages.

If you have questions about taxation and support payments, you may find useful information, as well as Form P102, on the <u>Canada Revenue Agency (CRA) website</u>. You can also contact the CRA by calling 1-800-959-8281. To find out more about the benefit and credit programs the CRA administers, visit the <u>Child and Family Benefits</u> webpage.

Remember, other people can also help.

Glossary

This glossary defines terms used in this guide for child support purposes. These are not legal definitions. Some terms included in this guide may have different meanings for other purposes. You may wish to consult a legal adviser about the legal definition of these terms.

Terminology under the Divorce Act

As of March 1, 2021, the Divorce Act no longer uses the terms "custody" or "access."

Parenting time

refers to the time that children spend in the care of one of their parents, whether or not the child is physically with the parent (for example, it includes times when children are in school). Parenting time may be set out in a schedule. If you are a parent who had "access" under the *Divorce Act*, you now have "parenting time."

Unless the court orders otherwise, a parent with parenting time has the right to ask for, and must be given, information about the health, education and welfare of the children from the other parent or a third party (for example, the school, a doctor).

Decision-making responsibility

means the responsibility to make important decisions about a child's well-being, including decisions about health, education, culture, religion, and significant extracurricular activities. The *Divorce Act* says that a parent who has "custody" under an old custody order now has "decision-making responsibility."

If one parent has all the decision-making responsibilities, they have sole decision-making responsibility. If both parents have decision-making responsibilities, they have joint decision-making responsibility.

Parenting order

is an order made by a court that sets out a number of important details about parenting arrangements, such as the time the children will spend with each parent, each parent's decision-making responsibilities, and how the children will communicate with one parent when spending time with the other parent.

Parenting plan

describes how parents not living together will care for and make important decisions about their children in both homes. You can agree to any type of parenting arrangement, but you should focus on what is in the best interests of your children.

Contact

contact is court-ordered time that a person who is special to a child but is not their parent—for example a grandparent—spends with that child. A court will make a contact order if it is in the child's best interests.

Old *Divorce Act* terminology

Custody

is a legal term previously used in the *Divorce Act* that is still used in some provinces and territories. It sometimes refers to the authority that one or both parents have to make significant decisions about their child. It can also describe both the parenting time schedule and how decisions about the child will be made. There are different types of custody, including sole custody and joint custody.

Sole custody means that one parent makes the major decisions about issues such as the child's education, religion and health care. Generally, the child will live primarily with this parent. This parent would now, with the new terms in the *Divorce Act*, have sole decision-making responsibility and the majority of parenting time.

Joint custody under the *Divorce Act* means that both parents make major decisions about the child together. Parents can have joint custody even when the child primarily lives with one of them. Parents with joint custody now have joint decision-making responsibility as well as parenting time.

Access

is a legal term previously used in the *Divorce Act* to refer to the time a parent or other person spends with a child, usually not the parent with whom the child primarily lives. If you are a parent who had "access" under the *Divorce Act*, you now have parenting time.

Age of majority

means the age when a child legally becomes an adult in the province or territory where the child lives. If the child lives outside Canada, the age of majority is presumed to be 18.

Agreement

means that you and the other parent come to a common understanding about your child support arrangements. The laws in your province set out how to make this agreement legally binding so that you both have to follow it.

Annual income

means the income used to calculate child support under the Federal Child Support Guidelines.

Arbitration

means a process in which a neutral person—an arbitrator—makes decisions on legal issues. Under this process, both parents agree that they will allow the arbitrator to make decisions. The arbitrator acts like a judge.

Child of the marriage

means a child that spouses had together during their marriage, including an adopted child, who:

- is under the age of majority and still in the parents' charge; or
- has reached the age of majority but cannot become independent because of an illness, disability or other cause.

It may also include a child of only one spouse if the other spouse acted in the place of a parent to the child during the marriage. In law, the Latin expression "in loco parentis" is often used to describe this concept.

Child support

means the amount of money one parent pays to another to support their child financially after a separation or divorce. It is also sometimes called "maintenance."

Child support guidelines

are laws with rules and tables used to determine how much child support should be paid when parents separate or divorce. The *Federal Child Support Guidelines* are regulations under the *Divorce Act* and apply when parents divorce. Provincial or territorial guidelines apply when there is no divorce.

Child support tables

are tables included in federal, provincial or territorial child support guidelines. The tables set out basic child support amounts based on income. Under the Federal Guidelines, there is a separate table for each province and territory to reflect different tax rates between provinces and territories.

Collaborative law

is a process in which both parents, their legal advisers and potentially other professionals agree to work cooperatively to come to an agreement. During the collaborative process, both parents agree not to bring any court applications.

Comparison of household standards of living test

means a test that courts use when there is a claim for undue hardship in child support cases.

Consent order

means an order a judge will make once both parents agree on certain issues.

Court order

means a written decision made by a judge. Parents must follow what the court order says. Court orders can be changed by going back to a judge and asking for a change, but only if there is a good reason.

Designated provinces

are provinces that have made arrangements with the federal government to use their own child support guidelines instead of the Federal Guidelines to determine the amount of child support when parents divorce if both parents live in that province. This means that the provinces' guidelines apply whether parents separate or divorce. Quebec, Manitoba and New Brunswick are designated provinces.

Divorce Act

is the federal law that sets out the rules for legally ending a marriage.

Family dispute resolution process

is an out-of-court process that parties can use in a family law dispute to attempt to resolve any issues upon which they cannot agree. There are many types of family dispute resolution processes, for example negotiation, mediation, collaborative law, and arbitration.

Family justice services and programs

are public or private services and programs that help people dealing with issues arising from separation and divorce.

Family violence

means any behaviour by one family member towards another family member that is 1) violent or 2) threatening or 3) coercive and controlling, or 4) that causes fear for a family member's safety.

Imputing income

means attributing an income to a parent when, for example, the judge does not think that the amount of income a parent claims is a fair reflection of the actual income and capacity to pay child support, or when the parent refuses to show income information when required by law to do so.

Legal adviser

means a person who is qualified in a province to give legal advice to someone or represent them in court. This can be a lawyer, and in some provinces, may include other professionals.

Maintenance enforcement

means legal actions taken to compel a person to comply with support requirements set out in a court order or written agreement.

Maintenance Enforcement Programs

are provincial and territorial programs that enforce child support obligations set out in a court order or written agreement.

Majority of parenting time (formerly referred to as sole custody)

refers to situations where a child spends more than 60 percent of the time with one parent.

Mediation

means a process in which a neutral third party helps parents come to an agreement about issues related to separation and divorce, such as child support.

Parenting arrangements

are a plan that you or a court make for the care of your children after you separate or divorce. Parenting arrangements include "parenting time" and "decision-making responsibility."

Parenting time

means the time that children spend in the care of one of their parents, whether or not the child is physically with the parent (for example, it includes time when children are attending school).

Paying parent

means a parent, or a spouse who has acted in the place of a parent, who has a legal duty to pay child support.

Provincial child support services

are provincial administrative services that calculate initial child support amounts based on the applicable child support guidelines or adjust existing child support amounts, either up or down, to reflect updated income information.

Receiving parent

means a parent, or a spouse who acts in the place of a parent, who is legally entitled to receive child support.

Shared parenting time (formerly referred to as shared custody)

means situations where a child spends at least 40 percent of the time with each parent over the course of a year.

Special circumstances

are provisions in a court order or written agreement that benefit a child and that need to be considered when determining child support. An example would be if the paying parent transfers part of his or her share of the family home to the other parent without compensation so the children won't have to move. In this case, parents may agree, or a court may decide, that the amount of child support should be lower than the amount determined by using the Federal Guidelines.

Split parenting time (formerly referred to as split custody)

means situations involving more than one child where each parent has the majority of parenting time—over 60 percent—with at least one of the children.

Variation order

means a court order that changes some or all of the terms in an existing support order.

About the worksheets and line-by-line help

This guide provides three worksheets to help you with calculations you may need to make to estimate a child support amount:

Worksheet 1: Calculate your annual income

Worksheet 2: Determine the amount for special or extraordinary expenses

Worksheet 3: Compare households' standards of living

There is also line-by-line help explaining how to fill out each worksheet.

Who these worksheets apply to

The line-by-line help often refers to "you," meaning one or both of the parents. But you may also need to complete worksheets for other people, such as your children, if <u>you need their income to determine an amount</u>. In such cases, you should fill out one worksheet per person.

You may not need to use all of the worksheets

Use only the ones that apply to your situation. For example, you would use <u>Worksheet 2</u> only if you determined in <u>Step 7</u> of the guide that there were special or extraordinary expenses.

Use only the parts of the worksheet that apply to you

Each worksheet has many lines to cover various possibilities. Some of the lines may not apply to your situation, so you will not need to fill them out.

Keep all documents together

It is a good idea to keep the worksheets you fill out with other documents that relate to arrangements you made for your children, such as your final child support agreement. Keeping records of your calculations and of the decisions you made during that process can be helpful if, for example, you need or want to change your agreement later on.

You can look up definitions of income tax terms

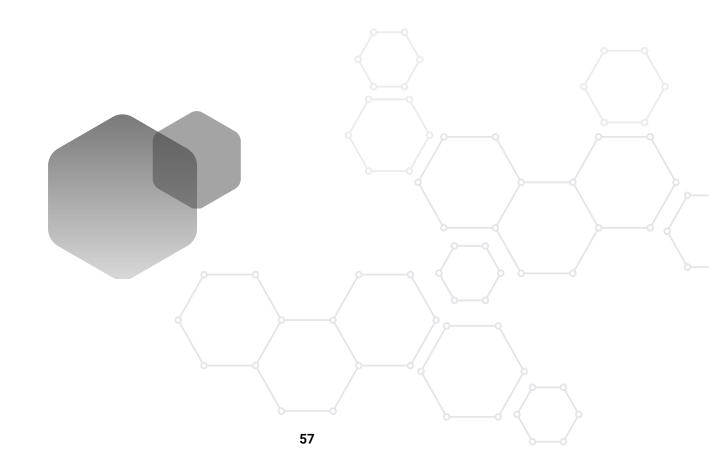
The worksheets often refer to income tax terms used by the <u>Canada Revenue Agency</u> (CRA) and to specific lines found in your T1 Income Tax and Benefits Return (which is referred as "return" in these worksheets) or your notice of assessment or notice of reassessment. You may want to refer to the <u>General Income Tax and Benefit Guide</u> located on the CRA's website if you are not sure what those terms mean. You can also contact the CRA's individual income tax enquiries line at 1-800-959-8281.

In this document

Your "Total income" is the number found on line 15000 (150 for 2018 and prior years) of your T1 General form issued by the CRA. However, please note that total income is just the first step in determining the "annual income" amount used to calculate child support under the Federal Guidelines.

Remember, other people can help

If you have difficulties with the worksheets (or with any other child support issue), you may want to get help from a third party, such as a legal adviser or an accountant. Provinces and territories also have <u>family justice services</u> that could help you or point you in the right direction. If you cannot agree on certain issues, you can try using <u>family dispute resolution</u> mechanisms or ask a judge to make the decisions for you. Going to court, however, can be costly, time-consuming, and stressful for everyone. It is generally best for everyone—especially children—when parents can agree.





Worksheet 1

Calculate your annual income



Line-by-line help

In <u>Step 5</u>, you determined whose income needs to be calculated. <u>Worksheet 1</u> is based on the *Federal Child Support Guidelines* (Federal Guidelines) and will help you do the calculations.

Remember, as explained in Step 5, you may both agree, in writing, about your annual income.

Depending on your situation, you may need to calculate one parent's income only or both. In other situations, you may also need to calculate the income of the child or of another member of your household. It is best to use a separate worksheet for each person whose income needs to be calculated.

How annual income is calculated under the Federal Guidelines

As a general rule, to calculate income for child support, you must identify the updated amounts related to the sources of income used to calculate your "Total income" on line 15000 (150 for 2018 and prior years) of the T1 General Form issued by the **Canada Revenue Agency**. You can find that information on your T1 Income Tax and Benefit Return or your notice of assessment or most recent notice of reassessment (if applicable) issued by the CRA. If you do not have a copy of those documents, you should contact the CRA's individual income tax enquiries line at 1-800-959-8281. You may also find it helpful to refer to the **General Income Tax and Benefit Guide** located on the CRA's website.

In certain situations, you may need to use a different amount from the one on line 15000 (150 for 2018 and prior years) of your return, notice of assessment or reassessment (if applicable)—for example, if you are self-employed, a director, officer or shareholder of a corporation, or if your income has various patterns and is not always consistent.

To determine the total income used to calculate child support, you may also need to adjust your annual income based on Schedule III of the Federal Guidelines. The line-by-line help for this worksheet provides additional information about the various adjustments.

Please note that this worksheet refers to the Universal Child Care Benefit (UCCB). The UCCB is a taxable amount included in your annual income. In July 2016, the UCCB was replaced by the Canada Child Benefit, a monthly tax-free amount. For 2017 and subsequent tax years, any UCCB amounts paid are lump-sum payments with parts that relate to one or more prior tax years which can go as far back as 2006. If you receive UCCB lump-sum payments, please follow the directions in the line-by-line help.

The Canada Child Benefit is a non-taxable amount and is not deducted or included in your total income for child support purposes.



Documents you need

<u>Step 5</u> in the guide lists the kind of information and documents that you may need to calculate your annual income. You may not need all of those documents to complete Worksheet 1 or you may need more. Your employment situation could have an impact on how you adjust your income and the number and kind of documents needed to make those adjustments—for example, if you own a corporation, are self-employed, or are a seasonal worker.

You will need at least the following documents to complete Worksheet 1:

- your tax return and related schedules for each of the three most recent taxation years
- notices of assessment and reassessment issued by the CRA for each of the three most recent taxation years

It is important that the information used be accurate and up-to-date. This is to help ensure that your calculations are based on a true picture of your current situation and your financial ability to contribute.

Total income before adjustments

Line 1 - total income

Write down your total income on this line:

- You can use the amount of total income on line 15000 (150 for 2018 and prior years) of your
 most recent return or your notice of assessment issued by the CRA if it accurately reflects your
 current income; or
- Line 15000 (150 for 2018 and prior years) in those documents might not accurately and fairly reflect your current income or include all the money available to you for child support purposes. Depending on the reason for this, you may wish to consider one or more of the following options:
 - If your income fluctuates a lot from year to year, then you may need to calculate the average of your income over the last three years.
 - If your income has gone up or down since you filed your last return, then it would be better to use pay slips and other records of income to find your most recent income information.
 - If you received a one-time or infrequent amount (for example, a bonus) that is not reflected in line 15000 (150 for 2018 and prior years) of your return, then you may want to include all or part of that amount to ensure that it is the fairest determination of your income.
 - If you have incurred a non-recurring capital or business investment loss, then you may want to adjust the loss to arrive at an appropriate amount to ensure that it is the fairest determination of your income.

- If you are a director, officer or shareholder of a corporation and your return does not fairly reflect all the money available to you for child support, then you would need to consider various factors and include the following in your income:
 - all or part of the corporation's gross income for the most recent taxation year (such as income before deducting payments for salaries, wages, management fees and similar expenses); or
 - what you would earn if you were being paid for the services you provide to the corporation (as long as that amount is less than the corporation's pre-tax income).
- If line 15000 (150 for 2018 and prior years) in your most recent return or notice of assessment includes pension or RRSP income, then you may need to adjust that income. You cannot deduct the amount you put into an RRSP or any other pension plan from the amount of income used to calculate child support. However, if you withdraw money once or rarely from a plan, including an RRSP, you or a court may decide that it is a non-recurring amount that should not count as income to determine child support. These matters should be decided case by case, and you may wish to get advice from a legal adviser.

Adjustments to total income

(use annual amounts)

Deductions

Line 2 - taxable child support received

If you receive child support based on an <u>order or agreement made before May 1, 1997</u>, it is generally income that is taxable. You are required to report this child support amount at line 12800 (128 for 2018 and prior years) (Support payments received) of your return.

If the amount you wrote on line 1 of this worksheet includes taxable child support, enter on this line the child support amount reported at line 12800 (128 for 2018 and prior years) of your return.

Please note that line 12800 (128 for 2018 and prior years) of your return includes both taxable child and spousal support, if any. You can only deduct on this line of the worksheet the portion that relates to taxable child support.



Order or agreement made before May 1, 1997

The way child support is taxed was changed in 1997. These changes apply to child support amounts set out in court orders or written agreements made on or after May 1, 1997. Under these rules, a person who pays child support does not claim the amount of child support paid as a deduction, and the person who receives child support does not include the amount of child support received as income.

If you have a child support order or written agreement made before May 1, 1997, you have three options:

- 1. Do nothing: after looking at your amount to determine if it is still appropriate, you can agree not to change your existing child support order or agreement.
- 2. Change the court order or written agreement: you can agree to change the child support amount and get a new court order or negotiate a new written agreement which will then be based on the current tax rules.
- 3. Change the way child support payments are treated for tax purposes: you can agree to keep the amount of child support the same and simply change how it is treated for tax purposes by both signing and filing <u>Canada Revenue Agency Form T1157</u>, <u>Election for Child Support Payments</u>, with the CRA. This action does not change any terms of your pre-May 1, 1997, court order or written agreement, except for the way the payments are treated for tax purposes.

You may want to refer to the <u>Support Payments Guide</u> found on the CRA website for more information about the different tax rules for orders or agreement made before May 1, 1997.

Line 3 – spousal support received from the other parent

Spousal payments received under a written agreement or court order are generally income that is taxable. This income is required to be reported at line 12800 (128 for 2018 and prior years) (Support payments received) of your return.

If this applies to you and the total income amount you wrote on line 1 of this worksheet includes spousal support, enter the spousal support amount you received from the other parent on this line.

Please note that both taxable child and spousal support are reported at line 12800 (128 for 2018 and prior years) of your return. You can only deduct on this line the portion that relates to spousal support received from the other parent.



Line 4 - Universal Child Care Benefit (UCCB)

If you receive UCCB lump-sum payments, you need to report these payments (line 11700 of your return, 117 for 2018 and prior years) as income for tax purposes. But this income is treated differently for child support purposes. If the total annual income you put on line 1 of this worksheet includes UCCB lump-sum payments that you received for any child during the year, you can deduct that amount on this line of the worksheet.

Line 5 - split-pension amount

Enter the amount of <u>eligible pension income</u> that your spouse or common-law partner transferred to you and that you reported on line 11600 (116 for 2018 and prior years) (Split-pension amount) of your return if that amount is included in your total income you put on line 1 of this worksheet.

Line 6 – employment expenses

Enter on this line the total amount of annual union, professional or like dues that are shown on line 21200 (212 for 2018 and prior years) of your return and other employment expenses shown on line 22900 (229 for 2018 and prior years) of your return.

Line 7 – social assistance received for other members of the household

If a portion of the family assistance you received was for other family members, you can deduct that portion from your total income. You cannot deduct any social assistance that was solely for your benefit.

To determine how much of the social assistance payments you can deduct:

- Look at line 14500 (145 for 2018 and prior years) of your return to find the total amount of social assistance payments you received during the year. Line 14500 (145 for 2018 and prior years) includes the amount received for you and for other family members.
- Next, identify what portion of that amount is for other family members. If you are not sure how
 much that is, you may want to contact the social assistance office. You may also find social
 assistance rate tables on the websites of provincial or territorial departments responsible for
 social assistance.
- Finally, enter on this line of the worksheet the amount that was for other family members determined from the bullet above.

Line 8 – excess portion of dividends from taxable Canadian corporations

Find line 12000 (120 for 2 line: (A)	2018 and prior years) of your return and copy the amount listed there to this
Next, determine the total amount to this line: (B) _	amount of dividends received (usually found on your T5 slips). Copy that
Finally, subtract the amo	unt on line B from the amount on line A to calculate the excess portion. ne of the worksheet.



Line 9 - actual business investment losses

Enter on this line the amount of business investment losses you suffered during the year. This amount is shown on line 21699 (228 for 2018 and prior years) of your return.

Line 10 - carrying charges

Enter on this line the carrying charges and interest expenses that you paid and that would be deductible under the *Income Tax Act*. This amount is shown on line 22100 (221 for 2018 and prior years) of your return.

Line 11 - prior-period earnings

This line relates to transitional rules for off-calendar fiscal periods. These rules no longer apply. The Federal Guidelines have not yet been amended to reflect this change.

Line 12 - partnership or sole proprietorship income

If you earned income through a partnership or a sole proprietorship, deduct any amount included in your income that is required by the partnership or sole proprietorship for capitalization purposes. Enter the result on this line.

Line 13 - total deductions from income

To calculate all of the deductions that you can make to your total income, add up all the above deductions that apply to you and enter the total on this line.

Additions

Line 14 – capital gains and capital losses

You must replace the taxable capital gains that you realized in a year by the actual amount of capital gains you realized in excess of your actual capital losses in that year.

There are two kinds of capital gains:

- Recurring: a recurring capital gain has an ongoing effect on your income—for example, if you
 regularly buy and sell stocks.
- Non-recurring: a non-recurring capital gain is a rare, or even a once-in-a-lifetime event—for example, when you sell a cottage.

In most cases, if you have recurring capital gains, you must take into account the entire amount, as the amount on line 1 of this worksheet includes only taxable capital gains. If you have non-recurring capital gains, the amount you include on this worksheet may be excluded from this calculation.

To calculate the necessary adjustment to reflect the entire amount of capital gains that you must include, do the following:

• First, find your total capital gains on line 19700 (197 for 2018 and prior years) of "Schedule 3—Capital Gains (or Losses)" of your return. The amount on line 19700 (197 for 2018 and prior years) (Schedule 3 - income tax return) equals the total of capital gains for the year minus any capital losses. If this amount is zero or less, copy "0" to this line.



- Then, find your reported taxable capital gains on line 12700 (127 for 2018 and prior years) of your return.
- Finally, subtract the amount found on line 12700 (127 for 2018 and prior years) of your return from the amount found on line 19700 (197 for 2018 and prior years) of Schedule 3.

Line 15 - net self-employment income

If you are self-employed and you have a business relationship with an individual like a family member (called a non-arm's-length relationship), include on this line any income amount for salaries, benefits, wages, management fees or other payments paid to, or on behalf of, the other person.

You don't need to include the amount if it is reasonable and it was necessary for you to have paid the amount to earn the self-employment income.

Line 16 - capital cost allowance for property

If your return includes a deduction for capital cost allowance for real property (e.g. buildings), you will need to enter that amount on this line.

Line 17 - employee stock options with a Canadian-controlled private corporation

Benefits from a stock option are generally included in an individual's employment income in the year in which he or she sells or exercises the option. However, where the corporation that issued the stock option is a Canadian-controlled private corporation, the individual does not have to include the benefit in income until he or she disposes of the shares which were acquired with the stock option.

You are required to enter an amount on this line where you have exercised a stock option to purchase shares of a Canadian-controlled private corporation (or a publicly traded corporation that is subject to the same tax treatment regarding stock options as a Canadian-controlled private corporation).

You need to put "0" on this line if you sold the shares in the same year you exercised the stock options to obtain the shares. Otherwise, to calculate the employee stock option benefit to be included:

- first, find the total value of shares acquired by stock option (you can multiply the number of shares by the market value of one of them)
- subtract from that amount the total amount that you paid for the stock options and the shares

The result is the stock option benefit. Enter the amount on this line of the worksheet.

Line 18 - total additions to income

Add all the additions listed above and include the total on this line.

Annual income

Line 19 – annual income for child support purposes

First, subtract the total amount of deductions on line 13 from your total income on line 1. Then, you need to add the total amount of additions to that calculation. The result is your annual income for child support purposes.

W1

Worksheet 1

Calculate your annual income

You can use this worksheet to estimate the annual income of anyone whose income is needed to determine a child support amount (<u>Step 5</u>). If you need to calculate the income of more than one person, use a separate worksheet for each person. Fill out only the parts that apply.

You can use the line-by-line help to help you fill out this worksheet.

I his worksheet is to calculate the income of:	
The person is: □ paying parent □ receiving parent □ other household member	
Note: if you and the other parent agree on the annual income that would be consider write that amount on line 19, without filling out any other lines on this worksheet.	ed appropriate,
Total income before adjustments	
Line 1: Total income	_
Adjustments to total income (use annual amounts)	
Deductions	
Line 2: Taxable child support received	
Line 3: Spousal support received from the other parent	
Line 4: Universal Child Care Benefit (UCCB)	
<u>Line 5</u> : Split-pension amount	
<u>Line 6</u> : Employment expenses	
<u>Line 7</u> : Social assistance received for other members of the household	
<u>Line 8</u> : Excess portion of dividends from taxable Canadian corporations	
<u>Line 9</u> : Actual business investment losses	
<u>Line 10</u> : Carrying charges	
Line 11: Prior-period earnings	NA
Line 12: Partnership or sole proprietorship income	
<u>Line 13</u> : Total deductions from income (add lines 2 through 12)	_
Additions	
<u>Line 14</u> : Capital gains and capital losses	
<u>Line 15</u> : Net self-employment income	
<u>Line 16</u> : Capital cost allowance for property	
<u>Line 17</u> : Employee stock options with a Canadian-controlled private corporation	
<u>Line 18</u> : Total additions to income (add lines 14 to 17)	_
Line 19: Annual income for child support purposes (line 1 minus line 13 plus line 18)	



Worksheet 2

Determine the amount for special or extraordinary expenses

Line-by-line help

In <u>Step 7</u>, you have determined that there are special or extraordinary expenses in your situation. You can now use Worksheet 2 to help you:

- calculate the amounts of special or extraordinary expenses
- estimate your share of those expenses in proportion to your income
- determine the amount that you would need to add to the child support amount for special or extraordinary expenses

It is best that you determine a specific amount for each special or extraordinary expense and the portion that each of you will pay. If your case is registered with a <u>Maintenance Enforcement Program</u>, your agreement or order will need to specify the dollar amount to be paid towards the special or extraordinary expenses so that these expenses can be enforced, if the need arises.

You can use Worksheet 2 if one parent has the majority of parenting time or if you split parenting time. If you share parenting time, there is some discretion about how you will determine child support. You will need to take into account additional factors, like the increased costs of shared parenting time and the child's needs to determine an appropriate amount. But you may

still find this worksheet helpful to get an idea of the total amount you have to spend to meet your child's needs and the ability of each of you to contribute to the expenses.

You may agree to share the expenses in a different way. If that is the case, you can still use parts of this worksheet and just skip the lines that do not apply to you. It is a good idea to include information about the way you decided to share expenses in your <u>Child Support Tool</u> as well as in your agreement.

Have your information ready

To calculate your respective shares of special or extraordinary expenses, you will need both of your incomes. This means that you each have to fill out a <u>Worksheet 1</u>.

To complete Worksheet 2, you should have on hand your completed Worksheet 1 and the same income information and documents you used when filling out Worksheet 1.

Special or extraordinary expenses have to be net amounts. So, you will also need information about any subsidies, benefits or income tax deductions or credits relating to each expense. If it is hard for you to find this information, you may want to consult the **CRA's website** or contact the CRA's individual income tax enquiries line at 1-800-959-8281.

Not all parts may apply

This worksheet is separated into four parts: A, B, C, D. Everyone should complete parts A and B. You will also have to complete part C or D, depending on your parenting time arrangement. You will find more information in the line-by-line help dealing with these parts.

As with the other worksheets, not all lines in each part will apply to your situation. You can just skip those.

This worksheet has several columns. If you are calculating special or extraordinary expenses for a number of children, use a separate column for each child.

When you fill out Worksheet 2, you may need to adjust the income you calculated using Worksheet 1. This is because spousal support and the Universal Child Care Benefit are treated differently when considering special or extraordinary expenses.

Part A: Total annual amount that you both spend on special or extraordinary expenses

In this part, you will calculate the total amount you both spend on special or extraordinary expenses for your children in one year.

Line 20 - child-care expenses

If the child spends the majority of the time with you, enter on this line all child-care expenses that you incur due to your job, an illness, a disability, training or education for employment. Child-care expenses for other reasons cannot be included.

Line 21 – medical and dental insurance premiums for the child

If you pay premiums into a medical or dental insurance plan for a child's benefit, then the portion of your contribution to the plan on behalf of your child is an eligible special expense. Enter that amount on this line. If the other parent also pays premiums into a plan for the child, add your contributions together and copy the total on this line.

Line 22 - health-related expenses

Some children require health care that is paid for by a parent and not by a provincial or territorial public health plan or private insurance. When this health care costs more than \$100 per year, after deducting any amounts received from an insurance plan, it may be considered a special expense. Health-care costs that might be considered special expenses include orthodontic treatment, speech therapy, prescription drugs, glasses, contact lenses, hearing aids, physiotherapy, occupational therapy and professional counselling provided by a psychologist, social worker or psychiatrist.

If this applies to you, add together the amount you each pay for health-related special expenses and copy the total amount on this line.

Line 23 – extraordinary expenses for primary or secondary education

If you have extraordinary expenses for primary or secondary school, or for any other educational programs that meet your child's particular needs, put the total of the amounts paid for such expenses on this line.



Line 24 - post-secondary education expenses

On this line, copy the total of any amounts paid by either of you for your child's post-secondary education.

Line 25 – extraordinary expenses for extracurricular activities

On this line, copy the total amount paid by either of you for any extraordinary expenses for your child's extracurricular activities.

Line 26 - total annual amounts of special or extraordinary expenses spent on each child

Add lines 20 to 25 for each child and copy the total on this line, in the appropriate column.

Line 27 – total annual amount spent by both of you on special or extraordinary expenses for all children

Add the amounts in all columns (child A to D) for line 26 to get the total amount spent by both of you on special or extraordinary expenses for all your children. Write the result on this line.

Part B: Total amount of special or extraordinary expenses that you have to share

In part A, you determined the total amount that you both spend on special or extraordinary expenses for your children. According to the Federal Guidelines, this amount needs to be adjusted to take into account, for example, various contributions, subsidies and tax rules that may have an impact on the final amount that you will share. Part B will help you determine the total amount of special or extraordinary expenses that you will end up sharing.

Line 28 – contributions and subsidies from other sources for each child (per year)

One of you or your child may receive a contribution towards a special or extraordinary expense from different sources. For example a service organization might pay part of the costs of your child's hearing aid or a post-secondary school might offer your child a scholarship to help to pay tuition costs.

Copy on this line all the amounts you or your children received or are entitled to receive for special or extraordinary expenses.

It is important to note that if you received Universal Child Care Benefit (UCCB) lump-sum payments, they would be included in your income. So, do not include the UCCB lump-sum payments to determine the amount to put on this line.

If you have agreed that your children's income should be used to determine the amount of special or extraordinary expenses that relates to them, you may want to complete <u>Worksheet 1</u> to estimate their income.

Line 29 – amounts contributed by child for special or extraordinary expenses (per year)

Your child may pay part of a special or extraordinary expense. For example, your child may have a part-time job to help pay for tuition.

Copy on this line, in the appropriate column, the amounts that your children contribute towards a special or extraordinary expense.



Line 30 - amount received for each child

Add lines 28 and 29 for each child. Copy the totals in each column.

Line 31 - total amount received for special or extraordinary expenses

Add all columns for line 30 and copy the total on this line.

Line 32 – total amount of income tax relief and benefit implications for both parents

A: calculate the total amount of tax relief

You may be eligible to claim a deduction (D) and/or non-refundable tax credits (NRTC) for certain child-related expenses. This may reduce the amount of income tax you have to pay, which is called tax relief. You will need to subtract the amount of this tax relief when you calculate the total cost of special or extraordinary expenses.

Types of child-related expenses that may qualify for tax relief include:

- child-care expenses (line 21400 of your return, 214 for 2018 and prior years)
- tuition amount transferred from a child to a parent (line 32400 of your return, 324 for 2018 and prior years NRTC)
- medical expenses (line 33200 of your return, 332 for 2018 and prior years NRTC)

You need to estimate the amount of tax relief you each get for expenses relating to the children. Only do this calculation when one of you is claiming or intends to claim the expense on a return.

One way to find out the amount of tax relief for childrelated expenses is by filling out an income tax return. Please note that this would be for your use only; you do not need to submit them to the CRA.

In some families, only one of you will have amounts on lines 21400 (214 for 2018 and prior years), 32400 (324 for 2018 and prior years), and/or 33200 (332 for 2018 and prior years) of a return. In other families, both of you will have amounts on one or more of these lines in your respective returns.

It is important to note that there are specific tax rules about who is eligible to claim certain credits or benefits. For more information on these, refer to the *General Income Tax and Benefit Guide* located on the CRA website.

You may both wish to follow these suggestions to estimate the tax relief amount for each of you:

- 1. Use a blank income tax return to simulate two situations. Complete the first tax return with the appropriate amounts entered on lines 21400 (214 for 2018 and prior years), 32400 (324 for 2018 and prior years), and/or 33200 (332 for 2018 and prior years), if applicable, to calculate the tax that would be payable at line 43500 (435 for 2018 and prior years).
- 2. Next, complete the income tax return again leaving lines 21400 (214 for 2018 and prior years), 32400 (324 for 2018 and prior years), and/or 33200 (332 for 2018 and prior years) blank and reduce the amount on line 33200 (332 for 2018 and prior years) by the amount spent on the child. Calculate the tax that would be payable at line 43500 (435 for 2018 and prior years).
- 3. Now, you need to compare the two tax amounts. Subtract the amount of tax payable when special or extraordinary expenses have been included in the return from the amount of tax payable when no special or extraordinary expenses were taken into account. The difference is the amount of that parent's tax relief.



Enter the total amount of tax relief for both parents on the following line A.
Line A:
B: calculate the increase in federal and provincial benefits (not included on tax return)
Because special or extraordinary expense deductions (for example, child care expenses) may lower your net income, any benefits that you receive may increase. For example the lower your net income is, the higher the Canada Child Benefit and some provincial benefits may be.
Compare the net incomes from steps 1 and 2 above. If they are the same, you do not need to complete this section. If the net incomes are different, calculate the benefits receivable for each net income. Enter the total for both of you on the following line B.
Line B:
Add lines A and B above to find the total tax and benefit implications. Copy the result of your

Line 33 – total amount to help pay for special or extraordinary expenses

calculations on line 32 in this worksheet.

Add lines 31 and 32 to get the total amount received to help pay for special or extraordinary expenses and copy the result on this line.

Line 34 – total amount of special or extraordinary expenses that you have to share

Deduct line 33 from line 27 to get the total amount of special or extraordinary expenses that you have to share and copy the amount on this line.

Parts C and D

Part C and part D help you calculate the portion of the special or extraordinary expenses that you should each pay if one parent has the majority of parenting time or if you split parenting time.

Remember, if certain lines do not apply to your situation, you should just skip them. For example, if neither of you pays spousal support to the other parent, skip the lines dealing with spousal support.

<u>Spousal support</u> is money that is paid by one spouse to the other spouse after the relationship has ended. You may want to visit the <u>Department of Justice Canada website</u> for more information.

If you have	Then
Majority of parenting time	fill out part C
Split parenting time	fill out part D



Part C: Majority of parenting time - paying parent's share of special or extraordinary expenses

Line 35 - annual income

Both of you will need to provide income information. You should each fill out <u>Worksheet 1</u> first, and then copy the amount shown on line 19 of that worksheet on this line, in the appropriate column. Or, if you both agree on an income amount, you can put that amount in the applicable column.

Additions

Line 36 – Universal Child Care Benefit (UCCB) lump-sum payments received for children for whom you are requesting special or extraordinary expenses

You may have deducted UCCB lump-sum payments when you used <u>Worksheet 1</u> to calculate your annual income. You can do that because the UCCB lump-sum payments are not considered as income when you determine a child support amount. But when you calculate special or extraordinary expenses, you need to put back into your income the UCCB lump-sum payments received for the child whose expenses you are calculating. Write the amount on this line.

If someone else in your household claimed UCCB lump-sum payments for that child for tax purposes, you should determine that amount and include it on this line.

If you are considering special or extraordinary expenses for more than one child living with you the majority of the time and for whom you receive UCCB lump-sum payments, add back in all UCCB lump-sum payments and enter the total on this line.

Line 37 – spousal support received from the other parent

If one of you receives spousal support from the other, copy the amount in the column that applies to the parent who receives that spousal support. In many cases, the amount of spousal support received will be in the "Receiving parent" column. However, sometimes the parent who has the majority of parenting time with the children, and who receives child support for them, pays spousal support to the other parent. In that case only, the amount of spousal support received will be in the "Paying parent" column. Whatever your situation, the amount of spousal support received should appear in only one of the two columns for this line.

Line 38 – annual income before deduction

Add lines 35 to 37 in each column to get the annual income before deductions for each of you and enter the total in each column on this line.

Deduction

Line 39 – spousal support paid to the other parent

Copy on this line the amount of spousal support that one of you pays or will pay to the other parent. The amount of spousal support paid should appear in only one of the two columns for this line.



Line 40 - annual income after deduction

Subtract line 39 from line 38 to determine your annual income after deduction and enter the result on this line.

Line 41 – your combined total annual income for purposes of sharing special or extraordinary expenses

To find your total annual income amount to calculate each of your share of special or extraordinary expenses, add the amounts on line 40 for the paying parent and the receiving parent. Copy the result on this line.

Line 42 - your respective proportion of total annual income

The purpose of this calculation is to find out what proportion of the total annual income you each earn. You will need to divide your respective incomes on line 40 by the total income on line 41. The number you will get will usually be in decimal form, such as 0.66. Make sure you divide the smaller number by the larger number.

Write the result on this line for each of you.

There may be tax implications linked to the way you pay special or extraordinary expenses. You may want to visit the <u>CRA's website</u> for more information.

Line 43 – your respective share of special or extraordinary expenses

To calculate your respective share of special or extraordinary expenses, multiply line 42 for each of you by the actual cost of special or extraordinary expenses on line 34. Copy the result on this line for each of you. Please make sure that the amounts on this line are dollar amounts, not proportions.

Line 44 – cost of special or extraordinary expenses paid directly by the paying parent

The paying parent may be paying some special or extraordinary expenses directly. For instance, the paying parent may give an orthodontist a series of post-dated cheques to cover orthodontic work on a child for a year or pay tuition directly to a university.

When a paying parent is paying some special or extraordinary expenses directly, then the total payments can be subtracted from the special or extraordinary expenses that will be added to the basic child support amount paid to the receiving parent.

Copy on this line the real (net) amount of special or extraordinary expenses that the paying parent pays directly. Remember that the paying parent may receive tax relief for paying some special or extraordinary expenses.

Line 45 – annual amount of all special or extraordinary expenses payable by the paying parent

Line 43 minus line 44 in the paying parent's column gives you the annual amount of special or extraordinary expenses that the paying parent will pay to the receiving parent. You can copy the total to this line.

W2

Line 46 – monthly amount of all special or extraordinary expenses payable by the paying parent

You can divide line 45 by 12 to find out how much the paying parent will pay each month to the receiving parent to share the costs of the children's special or extraordinary expenses. You can copy the total on this line.

You can add the amount of all special or extraordinary expenses payable by the paying parent to the basic child support amount determined using <u>Step 6</u> of this guide and copied in your <u>Child Support Tool</u>. This will give you the total child support amount that the paying parent should pay.

Part D: Split parenting time - your respective share of special or extraordinary expenses

Part D helps you calculate your income and the portion of the special or extraordinary expenses that you would each pay if you split parenting time.

Line 35 - annual income

Both of you will need to provide income information. You should each fill out <u>Worksheet 1</u> first, and then copy the amount shown on line 19 of that worksheet here. Or, if you both agree on an income amount, you can put that amount in the applicable column.

Remember, when you have a split parenting time arrangement, at least one child spends the majority of the time with you and at least one other child spends the majority of the time with the other parent.

Additions

Line 36 – Universal Child Care Benefit (UCCB) lump-sum payments received for children for whom special or extraordinary expenses are requested

You may have deducted UCCB lump-sum payments when you used <u>Worksheet 1</u> to calculate your annual income. You can do that because the UCCB lump-sum payments are not considered as income when you determine a child support amount. But when you calculate special or extraordinary expenses, you need to put back in your income the UCCB lump-sum payments received for the child whose expenses you are calculating. Write the amount on this line.

If someone else in your household claimed UCCB lump-sum payments for that child for tax purposes, you should determine that amount and include it on this line.

If you are considering special or extraordinary expenses for more than one child living with you the majority of the time and for whom you receive UCCB lump-sum payments, add back in all UCCB lump-sum payments and enter the total on this line.

Line 37 – spousal support received from the other parent

Copy on this line the amount of spousal support that one of you receives from the other parent. The amount of spousal support received should appear in only one of the two columns.

Line 38 - annual income before deduction

Add lines 35 to 37 in each column to get the annual income before deduction for each of you and enter the total in each column on this line.



Deduction

Line 39 – spousal support paid to the other parent

Copy on this line the amount of spousal support that one of you pays or will be paying to the other parent. The amount of spousal support paid should appear in only one of the two columns for this line.

Line 40 – annual income after deduction

Subtract line 39 from line 38 to determine your annual income after deduction and enter the result on this line.

Line 41 – your combined total annual income for purposes of sharing special or extraordinary expenses

To find your total annual income amount to calculate each of your share of special or extraordinary expenses, add lines 40 for parent A and parent B and copy the result on this line.

Line 42 – your respective proportion of total annual income

The purpose of this calculation is to find out what proportion of the total annual income you each earn. You will need to divide your respective incomes on line 40 by the total income on line 41. The number you will get will usually be in decimal form, such as 0.66. Make sure you divide the smaller number by the larger number.

Write the result on this line for each of you.

Line 43 – your respective share of special or extraordinary expenses

To calculate your respective share of special or extraordinary expenses, multiply line 42 for each of you by the actual cost of special or extraordinary expenses on line 34 and copy the result on this line for each of you. Please make sure that the amounts on this line are dollar amounts, not proportions.

Line 44 - total cost of special or extraordinary expenses that you pay directly

Either of you may be paying some special or extraordinary expenses directly. For instance, one of you may give an orthodontist a series of post-dated cheques to cover orthodontic work on a child for

a year or pay tuition directly to a university.

There may be tax implications linked to the way you pay special or extraordinary expenses. You may want to visit the <u>CRA's website</u> for more information. When a parent is paying some special or extraordinary expenses directly, then the total payments can be subtracted from the special or extraordinary expenses that will be added to the basic child support amount. Copy on this line the real (net) amount of special or extraordinary expenses that each of you is paying

directly for children that live with either of you for most of the time.

Remember that you may receive tax relief for paying some special or extraordinary expenses.



Line 45 – annual amount of all special or extraordinary expenses payable by each parent

Line 43 minus line 44 gives you the annual amount of special or extraordinary expenses that you will each pay. Enter the result on this line.

Line 46 – monthly amount of all special or extraordinary expenses payable by each parent

Divide line 45 by 12 to find out how much you will pay each month to share the costs of the children's special or extraordinary expenses. You can copy the total on this line.

In <u>Step 6</u>, you determined each of your basic child support amount. You can add to those amounts your respective portion of special or extraordinary expenses. Then subtract the lower amount from the higher amount to determine the total child support. The parent with the higher amount generally pays the difference to the other parent. You may want to copy this information into the <u>Child Support Tool</u>.

Worksheet 2

Determine the amount for special or extraordinary expenses

You can use this Worksheet to help you estimate your share of special or extraordinary expenses to add to your child support amount.

Note: not all parts of this worksheet will apply to your situation. You may want to read the <u>line-by-line help</u> to help you fill out the appropriate lines.

For each child, write the total annual amount paid for any of the following expenses. Put the cost per child for each applicable expense in the chart below.

•	Child A	name):

- Child B (name):

- Child D (name):

Part A: Total annual amount that you both spend on special or extraordinary expenses

Special or extraordinary expenses	Child A	Child B	Child C	Child D
Line 20: Child-care expenses				
Line 21: Medical and dental insurance premiums for the child				
Line 22: Health-related expenses				
Line 23: Extraordinary expenses for primary or secondary education				
Line 24: Post-secondary education expenses				
<u>Line 25</u> : Extraordinary expenses for extracurricular activities				
Line 26: Total annual amounts of special or extraordinary expenses spent on each child (add lines 20 to 25 in each column)				
<u>Line 27</u> : Total annual amount spent by both of you on special or extraordinary expenses for all children (add line 26 for child A, B, C, D)				

Part B: Total amount of special or extraordinary expenses that you and the other parent have to share

	Child A	Child B	Child C	Child D
<u>Line 28</u> : Contributions and subsidies from other sources for each child (per year)				
<u>Line 29</u> : Amounts contributed by child for special or extraordinary expenses (per year)				
Line 30: Amount received for each child (add lines 28 and 29 in each column)				
<u>Line 31</u> : Total amount received for special or extraordinary expenses for all children (add line 30 for child A, B, C, D)				
<u>Line 32</u> : Total amount of income tax relief and benefit implications for both parents				
<u>Line 33</u> : Total amount to help pay for special or extraordinary expenses (add lines 31 and 32)				
<u>Line 34</u> : Total amount of special or extraordinary expenses that you have to share (line 27 minus line 33)				



Part C: Majority of parenting time - paying parent's share of special or extraordinary expenses

Note: part C uses the terms "paying parent" and "receiving parent": **paying parent** means the parent who will be paying child support; **receiving parent** means the one who will be receiving child support. These terms can apply to either of you.

The paying parent is: _______

The receiving parent is:		
	Paying parent	Receiving parent
Line 35: Annual income (from Worksheet 1, line 19)		
Additions		
<u>Line 36</u> : UCCB received for children for whom you are requesting special or extraordinary expenses		
Line 37: Spousal support received from the other parent		
<u>Line 38</u> : Annual income before deduction (add lines 35, 36 and 37 in each column)		
Deduction		
Line 39: Spousal support paid to the other parent		
<u>Line 40</u> : Annual income after deduction (line 38 minus line 39 in each column)		
<u>Line 41</u> : Your combined total annual income for purposes of sharing special or extraordinary expenses (add lines 40 for the paying parent and the receiving parent)		
<u>Line 42</u> : Your respective proportion of total annual income (divide line 40 by line 41 in each column - the result will usually be in decimal form - e.g. 0.66.)		
<u>Line 43</u> : Your respective share of special or extraordinary expenses (multiply line 34 by line 42 in each column)		
<u>Line 44</u> : Cost of special or extraordinary expenses paid directly by paying parent (if applicable)		
<u>Line 45</u> : Annual amount of all special or extraordinary expenses payable by the paying parent (line 43 minus line 44)		
Line 46: Monthly amount of all special or extraordinary expenses payable by the paying parent (divide line 45 by 12) Note: this amount is added to the basic monthly child support amount		

Part D: Split parenting time - your respective share of special or extraordinary expenses

• Parent A is: _____

Note: part D uses the terms **parent A** and **parent B** to help both of you keep track of your information. These terms could apply to either of you. Just make sure you use the same term for the same parent all the way through.

Parent B is:		
	Parent A	Parent B
Line 35: Annual income (from Worksheet 1, line 19)		
Additions		
<u>Line 36</u> : UCCB received for children for whom special or extraordinary expenses are requested		
Line 37: Spousal support received from the other parent		
<u>Line 38</u> : Annual income before deduction (add lines 35, 36 and 37 in each column)		
Deduction		
Line 39: Spousal support paid to the other parent		
<u>Line 40</u> : Annual income after deduction (line 38 minus line 39 in each column)		
<u>Line 41</u> : Your combined total annual income for purposes of sharing special or extraordinary expenses (add lines 40 for parent A and parent B)		
Line 42: Your respective proportion of total annual income (for parent A: divide line 40 by line 41 and for parent B: divide line 40 by line 41. The result will usually be in decimal form - e.g. 0.66.)		
<u>Line 43</u> : Your respective share of special or extraordinary expenses (multiply line 34 by line 42 in each column)		
<u>Line 44</u> : Total cost of special or extraordinary expenses that you pay directly (if applicable)		
<u>Line 45</u> : Annual amount of all special or extraordinary expenses payable by each parent (line 43 minus line 44 in each column)		
Line 46: Monthly amount of all special or extraordinary expenses payable by each parent (divide line 45 by 12 for each parent) Note: this amount is added to the basic monthly child support amount.		



Worksheet 3

Compare households' standards of living



Line-by-line help

As indicated in <u>Step 8</u>, either of you can ask for a change in the child support amount if the amount would create undue hardship for you or for a child.

Undue hardship refers to excessive financial difficulties.

To determine undue hardship under the <u>Federal Child Support Guidelines</u>, you need to compare the standards of living in both households. To do this, you need to:

- 1. calculate the income of every member of both households
- 2. adjust each person's income according to the rules set out in the Federal Guidelines
- 3. calculate the household income ratio

A claim for undue hardship can only be accepted if the parent making the claim can show that their household's standard of living is not higher than the standard of living in the household of the other parent. You can use <u>Worksheet 1</u> to calculate the income of each member of your household. But you will probably need to make some adjustments to those incomes for undue hardship purposes. This is because the objective of the undue hardship test is to give a complete and accurate picture of the standard of living for each household. Worksheet 3 will help you make those adjustments and calculate the household income ratio.

Remember, Worksheet 3 provides one way to calculate the standards of living for the two households. You may decide to use another way to compare the standards of living of your households if you think it is more appropriate in your circumstances.

Have your information ready

Since the comparison of your households' standards of living is based largely on income, have on hand the same income information and/or documents that you needed to calculate your income in <u>Worksheet 1</u>. A completed Worksheet 1 for each of you, as well as for any other income earning member of your household will be important for your calculations.



How to use this worksheet

This worksheet uses the terms **parent A** and **parent B** to help both of you keep track of your information. There are two parts to Worksheet 3. You can use part A for parent A's household and part B for parent B's household. These terms could apply to either of you. Just make sure you use the same term for the same parent all the way through.

Not all lines will apply to your situation. You can just skip those. Parts A and B each have separate columns that you can use for each member of the household. If there are more than three income earners in either household, you can print off another copy of Worksheet 3 and attach the two together.

Annual income for undue hardship purposes

Line 47 - annual income

Copy on this line the annual income from line 19 on <u>Worksheet 1</u> for each income-earning member of your household. Use a separate column for each household member.

Line 48 - Universal Child Care Benefit (UCCB) lump-sum payments

Enter on this line UCCB lump-sum payments that any member of your household received for any child, if deducted on line 4 of Worksheet 1.

Line 49 – spousal support received from the other parent

If you receive spousal support from the other parent, put the amount here. You can find this amount on line 3 of <u>Worksheet 1</u>.

Line 50 - federal taxes payable

If your most recent return or notice of assessment represents an accurate and up-to-date report on current income, deductions and credits, enter the amount of federal tax payable from line 42000 (420 for 2018 and prior years) of your return or notice of assessment on this line.

If your income, deductions or credits have changed since your last return was filed and assessed, you will need to calculate the revised amount of federal taxes payable. This can be done by filling in the revised income, deductions and credit amounts on <u>a return</u>. (You do not need to send this return to anyone. It is just to help you with these calculations.)

This will help you calculate the amounts to enter on lines 50 and 51. Use pay slips or other income records to update the income amount to use for the tax return.

When you have completed this return, enter the amount appearing on line 42000 (420 for 2018 and prior years) of the return on this line.

Note: The figure on line 42000 (420 for 2018 and prior years) of the return does not apply to Quebec residents. Refer to the <u>General Income Tax and Benefit Guide</u> for information on how to calculate actual federal taxes payable. For example, consider how the Quebec abatement will affect federal taxes.



Line 51 - provincial or territorial taxes payable

Enter the amount of provincial or territorial taxes payable from line 42800 (428 for 2018 and prior years) of your return on this line.

Note: The figure on line 42800 (428 for 2018 and prior years) of the return does not apply to most Quebec residents. Refer to the Quebec income tax return (and, if applicable, line 42800 (428 for 2018 and prior years) on the return) to calculate actual provincial taxes payable. Please review the notes for line 50 about using the most up-to-date income information.

Line 52 - El premiums payable

Enter the amount of premiums paid under the *Employment Insurance Act* from line 31200 (312 for 2018 and prior years) of Schedule 1 of your return (from Box 18 on all T4 slips) on this line of the worksheet. Please review the notes for line 50 about using the most up-to-date information.

Line 53 - CPP and QPP premiums payable

Write the amount of contributions made to the Canada Pension Plan and Quebec Pension Plan from lines 30800 (308 for 2018 and prior years) and 31000 (310 for 2018 and prior years) of Schedule 1 of your return (from Box 16 and Box 17 on all T4 slips and in accordance with Schedule 8 of your return) on this line. Please review the notes for line 50 about using the most up-to-date information.

Line 54 - total taxes and premium payable

Add lines 50, 51, 52 and 53 and enter the total on this line, for each applicable column.

Line 55 – annual income to compare standards of living

Add lines 47, 48, 49 and subtract line 54, then enter the result on this line for each applicable column.

Adjustments to annual income to compare standards of living

Deductions

Line 56 – annual amount related to undue hardship

You figured out circumstances causing undue hardship in <u>Step 8</u> of this guide. Now, you need to figure out how much those circumstances are costing you annually. Include the amount on this line.

This line applies only to a parent who is claiming undue hardship. It does not apply to other household members.

If both of you are claiming undue hardship, both of you could have an amount on this line, in parts A and B of this worksheet.

Do not include on this line an amount for supporting a second family. The costs for this second family are taken into account in the low-income measures amount that will be included on line 65.



Line 57 – annual amount of child support you would pay to the other parent

This is the basic child support amount that either of you would pay the other under the Federal Guidelines if there were no claim for undue hardship. For the purposes of this line, you must enter the annual amount, not the monthly amount.

Note: Line 57 applies only to the parents.

Line 58 – annual amount of child and spousal support you and any other household member pay

This line represents the total amount that you and any other household member pay for child support or spousal support under a court order or written separation agreement.

Do not include any amount if line 56 already includes this support, or if the amount of support includes child support payable for a child for whom the amount on line 57 is calculated.

Line 59 - total deductions

For you, add lines 56, 57 and 58, and enter the total on this line. For any other household member, copy the amount from line 58 to this line.

Additions

Line 60 – annual amount of child support you would receive from the other parent

This is the amount that you would receive from the other parent under the Federal Guidelines if there were no undue hardship claim. For the purposes of this line, be sure you enter the annual amount, not the monthly amount.

Line 61 – annual amount of child support received by you or any other household member for another child

Enter the annual amount that you and any other household members receive for child support under a court order or a written separation agreement. Do not enter an amount for any children who are included in the amount on line 60.

Line 62 - total additions

For you, add lines 60 and 61 and write the total on this line. For any other household member, copy the amount from line 61 to this line.

Calculate the household income ratio

Line 63 – adjusted annual income to compare standards of living

Before comparing standards of living, you need to adjust annual income. To do so, subtract line 59 from line 55 and add line 62. Write the result for each of you on this line in the applicable column.



Line 64 - total annual income for all household members

Add the amounts on line 63 for each member of the household and copy the total on this line. This line shows the total amount of adjusted annual income for all members of a household.

Before you compare standards of living, you must take into account this total amount of adjusted annual income in relation to the size of your household.

Line 65 – low-income measures amount

The Federal Guidelines provide a <u>low-income measures chart</u> (with figures from Statistics Canada) that gives the minimum after-tax cost to run a household, according to the number of adults and children. You will need to determine the low-income measure amount for both households. To do so:

1. Figure out the total number of adults and children in each household. You have to count all the adults and children in the household, even if they have no income.

For example:

parent A's household: two children and one adult parent B's household: three children and two adults

2. For parent A: find the appropriate line in the <u>low-income measures chart</u> for that parent's household size and write the corresponding amount on this line 65 in part A.

Since parent A's household has two children and one adult member, you would look under the heading "Three persons, 1 adult and 2 children" and write \$17,649 on line 65.

3. For parent B: do the same to find the appropriate line in the <u>low-income measures chart</u> for that parent's household size and write the corresponding amount on this line 65 in part B.

Since parent B's household has two children and two adult members, you would look under the heading "Four persons, 2 adults and 2 children" and write \$20,764 on line 65.

Line 66 - household income ratio

In parts A and B, divide line 64 by line 65 and write the result on this line.

The household with the smaller number on line 66 is the household with the lower standard of living. For example if the standard of living of parent A's household is 1.33 and the standard of living of parent B's household is 1.55, the first household has the lower standard of living.

If the parent claiming undue hardship lives in the household with the higher standard of living, the child support cannot be changed.

If the parent claiming undue hardship lives in the household with the lower standard of living and the other parent or the judge agrees that there is undue hardship, then the parents or the judge can change the child support amount that would otherwise be payable under the Federal Guidelines.

Low-income Measures			
Household Size	<u>Low-income</u> <u>Measures Amount</u>	Household Size	<u>Low-income</u> <u>Measures Amount</u>
One person		Two persons	
1 adult	\$10,382	2 adults	\$14,535
		1 adult and 1 child	\$14,535
Three persons		Four persons	
3 adults	\$18,688	4 adults	\$22,840
2 adults and 1 child	\$17,649	3 adults and 1 child	\$21,802
1 adult and 2 children	\$17,649	2 adults and 2 children	\$20,764
		1 adult and 3 children	\$20,764
Five persons		Six persons	
5 adults	\$26,993	6 adults	\$31,145
4 adults and 1 child	\$25,955	5 adults and 1 child	\$30,108
3 adults and 2 children	\$24,917	4 adults and 2 children	\$29,070
2 adults and 3 children	\$23,879	3 adults and 3 children	\$28,031
1 adult and 4 children	\$23,879	2 adults and 4 children	\$26,993
		1 adult and 5 children	\$26,993
Seven persons		Eight persons	
7 adults	\$34,261	8 adults	\$38,413
6 adults and 1 child	\$33,222	7 adults and 1 child	\$37,375
5 adults and 2 children	\$32,184	6 adults and 2 children	\$36,337
4 adults and 3 children	\$31,146	5 adults and 3 children	\$35,299
3 adults and 4 children	\$30,108	4 adults and 4 children	\$34,261
2 adults and 5 children	\$29,070	3 adults and 5 children	\$33,222
1 adult and 6 children	\$29,070	2 adults and 6 children	\$32,184
		1 adult and 7 children	\$32,184

Worksheet 3

Compare households' standards of living

You can use this worksheet to help you compare your households' standards of living if there is a claim for undue hardship. It is possible that not all parts of this worksheet will apply to your situation.

You can use the <u>line-by-line help</u> to help you fill out this worksheet.

Note: This worksheet uses the terms **parent A** and **parent B** to help both of you keep track of your information. These terms could apply to either of you.

•	Parent A is: _	
•	Parent B is:	

Part A: Establish the household standard of living for parent A's household

	Parent A	Other household member (if any) Name:	Other household member (if any) Name:
<u>Line 47</u> : Annual income (from <u>Worksheet 1</u> , line 19)			
<u>Line 48</u> : Universal Child Care Benefit (UCCB), if deducted on <u>Worksheet 1</u> , line 3			
Line 49: Spousal support received from the other parent			
<u>Line 50</u> : Federal taxes payable			
Line 51: Provincial or territorial taxes payable			
<u>Line 52</u> : El premiums payable			
Line 53: CPP and QPP premiums payable			
<u>Line 54</u> : Total taxes and premiums payable (add lines 50, 51, 52 and 53)			
<u>Line 55</u> : Annual income to compare standards of living (add lines 47, 48, 49 and deduct line 54)			
Adjustments to annual income to compare standards of living			
Deductions			
Line 56: Annual amount related to undue hardship (parent A)			

	Parent A	Other household member (if any)	Other household member (if any)
<u>Line 57</u> : Annual amount of child support you would pay to the other parent			
<u>Line 58</u> : Annual amount of child and spousal support you and any other household member pay			
<u>Line 59</u> : Total deductions (for parent A, add lines 56, 57 and 58. For any other household member copy amount on line 58 to line 59.)			
Additions			
<u>Line 60</u> : Annual amount of child support you would receive from the other parent			
<u>Line 61</u> : Annual amount of child support received by you or any other household member for another child			
<u>Line 62</u> : Total additions (for parent A, add lines 60 and 61. For any other household member copy amount on line 61 to line 62.)			
Calculate household income ratio			
<u>Line 63</u> : Adjusted annual income to compare standards of living (line 55 minus line 59 plus line 62)			
Line 64: Total annual income for all members of parent A's household (add line 63 in each column)			
Line 65: Low-income measures amount for parent A's household			
<u>Line 66</u> : Parent A's household income ratio (divide line 64 by line 65)			



Part B: Establish the household standard of living for parent B's household

	Parent B	Other household member (if any) Name:	Other household member (if any) Name:
Line 47: Annual income (from Worksheet 1, line 19)			
<u>Line 48</u> : Universal Child Care Benefit (UCCB), if deducted on Worksheet 1, line 3			
Line 49: Spousal support received from the other parent			
<u>Line 50</u> : Federal taxes payable			
<u>Line 51</u> : Provincial or territorial taxes payable			
<u>Line 52</u> : El premiums payable			
Line 53: CPP and QPP premiums payable			
<u>Line 54</u> : Total taxes and premiums payable (add lines 50, 51, 52 and 53)			
<u>Line 55</u> : Annual income to compare standards of living (add lines 47, 48, 49 and deduct line 54)			
Adjustments to annual income to compare standards of living			
Deductions			
Line 56: Annual amount related to undue hardship (parent B)			
<u>Line 57</u> : Annual amount of child support you would pay to the other parent			
<u>Line 58</u> : Annual amount of child and spousal support you and any other household member pay			
<u>Line 59</u> : Total deductions (for parent B, add lines 56, 57 and 58. For any other household member copy amount on line 58 to line 59.)			
Additions			
<u>Line 60</u> : Annual amount of child support you would receive from the other parent			
<u>Line 61</u> : Annual amount of child support received by you or any other household member for another child			
<u>Line 62</u> : Total additions (for parent B, add lines 60 and 61. For any other household member copy amount on line 61 to line 62.)			
Calculate household income ratio			
<u>Line 63</u> : Adjusted annual income to compare standards of living (line 55 minus line 59 plus line 62)			
<u>Line 64</u> : Total annual income for all members of parent B's household (add line 63 in each column)			
Line 65: Low-income measures amount for parent B's household			
<u>Line 66</u> : Parent B's household income ratio (divide line 64 by line 65)			

About the Child Support Tool

You can use this Child Support Tool to:

- keep a record of your findings and decisions as you go through Steps 1 to 8 of this guide
- help you determine what information to include in your agreement

The tool provides several examples based on information that courts must include in support orders issued under the Federal Guidelines. It also provides examples based on situations that you may want to address.

The tool may not cover all the issues you want to address in your child support agreement. Some examples may not apply to you. It is simply meant to help guide your thinking and discussions. The important thing is to have an agreement that works for your family's unique situation.

You will remember that there are three worksheets in this guide that you can use to help you with some calculations. If you use the worksheets, you can copy your results in this tool. You can also attach a copy of your completed worksheets to the tool. It is a good idea to keep these documents together. This allows you to keep a record of how you arrived at certain results.

Only complete the sections in this tool that apply to your situation. In some sections, there are a number of options to choose from. You may want to check the box that best describes your situation. Feel free to add notes in each section of this tool.

It is a good idea to ask a legal adviser to review your agreement before you finalize and sign it. This will help to ensure that you don't miss anything important and that your rights and your children's rights are protected.

The Department of Justice Canada's Family Law webpages (www.family.justice.gc.ca) have links to a variety of resources that may help you deal with family law issues, such as child support.



Child Support Tool

ate:	
1.	Names of parents and province or territory of residence
	Parent A:
	Province or territory of residence:
	Parent B:
	Province or territory of residence:
	Notes:
2.	Applicable child support guidelines
	(Refer to <u>Step 1</u> : Determine which guidelines apply)
	☐ Federal Guidelines, or☐ Provincial or territorial child support guidelines
	Specify the province or territory:
	Notes:
3.	Name and birth date of each child for whom child support will be paid
	(Refer to <u>Step 2</u> : Determine the number of children requiring support)
	Include the names and birth dates of each child you will be supporting and identify how the are treated for child support purposes. If you have more than four children to support, add lines at the end of this section.
	Name: Birth Date:
	\square This child is under the age of majority; or
	\square This child is at or over the age of majority and:
	 we will treat this child as a child under the age of majority for calculating support; or we will look at the child's needs, means and other circumstances, and the ability of each of us to contribute financially to determine support.
	or
	\square Parent A acted in place of a parent to this child; or
	☐ Parent B acted in place of a parent to this child

Name: Birth Date:	
\square This child is under the age of majority; or	
\square This child is at or over the age of majority and:	
 we will treat this child as a child under the age of majority for calculating support we will look at the child's needs, means and other circumstances, and the ability each of us to contribute financially to determine support. 	
or	
☐ Parent A acted in place of a parent to this child; or	
☐ Parent B acted in place of a parent to this child	
Name: Birth Date:	
☐ This child is under the age of majority; or	
☐ This child is at or over the age of majority and:	
 we will treat this child as a child under the age of majority for calculating supportance we will look at the child's needs, means and other circumstances, and the ability each of us to contribute financially to determine support. 	
or	
\square Parent A acted in place of a parent to this child; or	
$\hfill\Box$ Parent B acted in place of a parent to this child	
Name: Birth Date:	
☐ This child is under the age of majority; or	
☐ This child is at or over the age of majority and:	
 we will treat this child as a child under the age of majority for calculating supportance we will look at the child's needs, means and other circumstances, and the ability each of us to contribute financially to determine support. 	
or	
☐ Parent A acted in place of a parent to this child; or	
☐ Parent B acted in place of a parent to this child	
More children:	
Notes:	

4. Type of parenting time arrangement

5.

(Refer to <u>Step 3</u> : Determine the parenting time arrangement)	
\square Parent A has the majority of parenting time	
or	
\square Parent B has the majority of parenting time	
or	
\square We share parenting time	
☐ The children are spending ☐ The children are spending	•
or	
\square We split parenting time	
\square Parent A has the majority of parenting time with (r	names of children):
☐ Parent B has the majority of parenting time with (r	
— Farent Blias the majority of parenting time with (i	idilies of childreny.
or	
☐ We have different parenting time arrangements for each	ch child (please describe):
Notes:	
Applicable child support tables	
(Refer to <u>Step 4</u> : Find the right table)	
☐ We use the table for the following province or territory:	
or	
☐ The applicable tables are:	
For parent A, we use the table for the following provi	ince or territory:
 For parent B, we use the table for the following provi 	·
Notes:	·

Remember, depending on the case, you may need to calculate the income of:

- · only one of you
- both of you
- · another person, such as your child

-			
6.	Incomo	dotori	mination
O.	IIIGUIIIE	ueteri	IIIIIaliuii

(Refer to <u>Step 5</u> : Calculate annual income)
\square We agree, in writing, that our annual income is:
Parent A (if applicable): \$ Parent B (if applicable): \$
or
☐ We have used <u>Worksheet 1</u> to calculate each person's income. (Attach a separate worksheet to this tool for each person whose income you calculated.)
Parent A's income (if applicable): \$Parent B's income (if applicable): \$
Other person:
Name: The person is (e.g. child, new partner): Income: \$
Notes:

7. Basic child support amount (per month)

(Refer to Step 6: Find the table amount)

You can use this section to include information about the basic monthly child support amount determined for your specific parenting time arrangement. The basic child support amount could be the table amount for the total number of children needing support or another amount, if applicable.

If either of you has an income over \$150,000 per year

If one or both of you have an annual income over \$150,000, please refer to the **bottom of this section** for help to determine the child support amount that would apply to you. That amount can then be added under the appropriate parenting time arrangement below.

Acting in place of a parent

If one of you acted in place of a parent to a child, do not count that child in this section but refer to **section 10** in this tool.

parenting time arrangements ☐ Majority of parenting time to determine how to calculate child support. If one of you has the majority (i) Table amount (or another amount if applicable) for of parenting time with the children, children under the age of majority, and for children then you only need to find the table over the age of majority whom you are treating as if amount for the other parent. If you they were under the age of majority for child support share or split parenting time, you need purposes: \$. to find the table amount that applies to each of you, based on your (ii) Amount for children over the age of majority if you incomes and situation. are basing the amount on the condition, means, needs and other circumstances of the children and your financial ability to contribute: \$ _ *You may want to include information about the condition, means, needs and other circumstances you considered in establishing the amount: (iii) Basic child support amount (add amounts at (i) and (ii), if any): \$ _____ per month. □ Split parenting time Table amount (or another amount if applicable) that parent A would pay for children that spend the majority of parenting time with parent B: (i) Table amount (or another amount if applicable) for children under the age of majority and for children over the age of majority whom you are treating as if they were under the age of majority for child support purposes: \$ _ (ii) Amount for children over the age of majority if you are basing the amount on the condition, means, needs and other circumstances of the children and your financial ability to contribute: \$ _ *You may want to include information about the condition, means, needs and other circumstances you considered in establishing the amount: (iii) Basic child support amount parent A would pay for children that spend the majority of parenting time with parent B (add amount you copied at (i) and the amount you copied at (ii), if any): \$ _____ and Table amount (or another amount if applicable) that parent B would pay for children that spend the majority of parenting time with parent A: (i) Table amount (or another amount if applicable) for children under the age of majority and for children over the age of majority whom you are treating as if they were under the age of majority for child support purposes: \$ _ (ii) Amount for children over the age of majority if you are basing the amount on the condition, means, needs and other circumstances of the children and your financial ability to contribute: \$ _ *You may want to include information about the condition, means, needs and other circumstances you considered in establishing the amount:

Remember, you need to consider your

(iii)	Basic child support amount parent B would pay for children that spend the majority of parenting time with parent A (add amount you copied at (i) and the amount you copied at (ii), if any): \$
	nount for the split parenting time arrangement (deduct the lowest amount from the amount in (iii) for parent A and parent B): \$ per month.
☐ Share	d parenting time
(i)	Table amount for parent A: \$
(ii)	Table amount for parent B: \$
(iii)	Amount for increased costs of shared parenting time and the conditions, means, needs and other circumstances of each of you and your children: \$
	*You may want to include information about the condition, means, needs and other circumstances you considered in establishing the amount:
	ild support amount for the shared parenting time arrangement (consider amounts uded at (i), (ii) and (iii)): \$ per month.
	ing a basic amount when a parent whose income is needed for child support has an income over \$150,000
choices if following if you spl to repeat	termined that the income of a parent is more than \$150,000 a year, you made some in <u>Steps 5</u> and <u>6</u> of the guide to calculate the child support amount. You can use the to help you with your calculation. If both of your incomes are needed (for example, it or share parenting time), and you both earn more than \$150,000, you will need the calculation for parent A and for parent B. You can copy the result under the parenting time arrangement in the first part of this section.
	t A has an income over \$150,000
(i)	Table amount for the first \$150,000 of income: \$
(ii)	For the portion of income over \$150,000, we chose one of the following:
	☐ to multiply that portion of income by the percentage shown in the table for the province or territory where the parent lives. The result is: \$
	☐ to base the additional amount of support on the condition, means, needs and other circumstances of the children and our financial ability to contribute. The result is: \$
	ld support amount (add the table amount for the first \$150,000 (i) of annual income nount determined for the portion of income over \$150,000 (ii)): \$
□ Paren	t B has an income over \$150,000
(i)	Table amount for the first \$150,000 of income: \$
(ii)	For the portion of income over \$150,000, we chose one of the following:
	☐ to multiply that portion of income by the percentage shown in the table for the province or territory where the parent lives. The result is: \$

to base the additional amount of support on the condition, means, needs and other circumstances of the children and our financial ability to contribute. The result is: \$	
Basic amount (add the table amount for the first \$150,000 of annual income in (i) to the amount determined for the portion of income over \$150,000 in (ii)): \$	_
Notes:	_

Remember, the expenses should take into account any subsidies, benefits, tax deductions or credits relating to a specific amount.

8. Special or extraordinary expenses

(Refer to <u>Step 7</u>: Determine if there are special or extraordinary expenses)

You may be using or have used <u>Worksheet 2</u> to calculate special or extraordinary expenses and to determine how you will share the payments. Attach the filled-out worksheet(s) to this tool.

We have the following special or extraordinary expenses:
☐ Special expenses for child care Total monthly amount: \$
☐ Special expenses for medical and dental insurance premiums Total monthly amount: \$
☐ Special expenses for health care needs Total monthly amount: \$
☐ Extraordinary expenses for extracurricular activities Total monthly amount: \$
$\hfill\Box$ Extraordinary expenses for primary or secondary education or other educational programs Total monthly amount: \$
☐ Special expenses for post-secondary education Total monthly amount: \$
The total monthly amount for all special or extraordinary expenses is: \$
The total annual amount for special or extraordinary expenses is (multiply monthly amount by 12): \$
Sharing of expenses
$\hfill\square$ We have decided to share the annual amount of special or extraordinary expenses in proportion to our incomes
or
☐ We have decided to share the expenses in the following way:

Parent A's share of annual special or extraordi The amount per month is (divide annual amou	
Parent B 's share of annual special or extraordi The amount per month is (divide annual amou	
Notes:	
Total child support amount	
☐ Majority of parenting time	
To determine the total amount of child supposed month, add the monthly amount for special in section 8 of this tool to the basic monthly section 7 of this tool:	or extraordinary expenses you included
Basic monthly child support amount	\$
Monthly amount for special or extraordinary expenses	+ \$
Total monthly child support amount	= \$
☐ Split parenting time	
If you have a split parenting time arrangements you included in section 8 to each of your ba	ent, add the special or extraordinary expenses sic child support amounts:
Parent A:	
Basic monthly child support amount	\$
Monthly amount for special or extraordinary expenses	+ \$
Total monthly child support amount	= \$
Parent B:	
Basic monthly child support amount	\$
Monthly amount for special or extraordinary expenses	+\$
Total monthly child support amount	= \$
Then deduct the lower amount from the higher month and will be paid by:	er amount. The result is \$
☐ Parent A to parent B	
☐ Parent B to parent A	
Notes:	

9.

10. Child for whom either of you acted in the place of a parent

(Refer to <u>Step 2</u>: Determine the number of children requiring support)

If you decided that support will be paid for a child for whom either of you acted in the place of a parent, you can determine an appropriate child support amount by taking into account what the Federal Guidelines say and the legal obligation of any other person to support that child.

Did	you consider the obligation of another person to support the child?
□ '	⁄es
	Name of that person:
	Amount paid (or to be paid) by that person for the support of the child: \$
	No
	ld support amount that must be paid by the person who acted in place of a parent: per month.
No	res:
. Un	due hardship
(Ref	er to <u>Step 8</u> : Determine if there is undue hardship)
-	ou used <u>Worksheet 3</u> to compare the standards of living in both households, attach the npleted worksheet(s) to this tool.
	Parent A claimed undue hardship based on the following circumstance:
	 □ unusually high debts that were reasonably incurred to support the family before the separation or to earn a living □ unusually high costs associated with exercising parenting time with the child □ a legal duty to support a dependent child from another relationship □ a legal duty to support any other person—for example, a former spouse or a new spouse who is too ill or disabled to be able to support himself or herself □ other (please identify):
	Parent B claimed undue hardship based on the following circumstance:
	 □ unusually high debts that were reasonably incurred to support the family before the separation or to earn a living □ unusually high costs associated with exercising parenting time with the child □ a legal duty to support a dependent child from another relationship □ a legal duty to support any other person—for example, a former spouse or a new spouse who is too ill or disabled to be able to support himself or herself □ other (please identify):

	e found that the household standard of living of the parent claiming undue hardship is wer than the household standard of living of the other parent and we have decided to set e child support amount at: \$
or	
hi	e found that the household standard of living of the parent claiming undue hardship is gher than the household standard of living of the other parent, so no changes will be ade to the child support amount.
Note	s:
	Id support payments – date and format ne child support will be paid every month.
	ne child support will be paid every month.
	ne child support will be paid every month. Date on which the first child support payment will be made:
□ Th	ne child support will be paid every month. Date on which the first child support payment will be made: and

Sections 1 to 12 above follow the Federal Guidelines and the requirements to include specific information in a child support order. But many child support agreements and orders also include other information.

The following sections (sections 13 to 15) provide examples of additional issues you may want to address in your child support agreement. You can also use <u>section 16</u> if you wish to add other information not covered in this tool.

13. Future changes/Review/End of child support

Children's needs change over time, and so do parents' situations. You may need to update your child support agreement as children get older or if there are important changes in your situation (for example, if you change jobs). It is a good idea to include a clause in your agreement that will guide these future changes.

It is important to remember that when there is a change to the income that was used to determine child support, the child support amount should be updated. Updated income information is important (see next section in this tool). In some provinces and territories, there are <u>provincial child support services</u> that can help you.

You may want to provide a date on which you will look at whether child support needs to be updated. You may also decide to include specific clauses for reviewing your child support arrangements from time to time. The review might also occur after a particular event happens (for example, if the paying parent's income changes or when the child reaches the age of majority). When you review your child support arrangements, you may determine that the amount should stay the same. You may also decide to modify the amount, either lower or higher. You may even determine that child support is no longer needed.

You may want to include a clause that will specify how you resolve issues if you cannot agree on changes. For example, you may wish to specify that you will try to resolve the issue through mediation or collaborative law before going to court.

Possible clauses:
□ Date on which the child support arrangements should be updated or reviewed:
☐ Events that would trigger a review of the child support arrangements:
□ Date on which support should end:
Notes:

14. Continuing obligation to exchange income information

(Refer to Step 5: Calculate annual income)

To keep child support up to date, you need to keep income information up to date. To this end, you should continue to exchange income information used to determine the child support amount even after you have come to an agreement. You should also keep each other informed of any changes to your income. This is to ensure that you are paying the right amount of support—not more, not less. You may want to make this a specific requirement in your agreement.

Remember: if your income was used to determine a child support order or agreement, you must continue to provide income information if the other parent asks. The request for income information must be made in writing and may be made only once a year.

Income information that you should exchange includes all the information that was used to determine the child support amount, such as:

- income tax returns
- notices of assessment and reassessment from the Canada Revenue Agency
- statements of earnings or pay slips (if you are an employee)
- financial statements for a corporation (if you are self-employed or control a corporation)

If you filled out <u>Worksheet 1</u> you may want to refer to it to determine the income information that was used to calculate your income and help you identify the information that you should keep sharing. You may also want to refer to <u>Step 5</u> of the guide.

You have a number of options for determining how you will continue to exchange information. The following are examples of how you may deal with the continuing obligation to provide income information:

to provide income information:
☐ Everyone whose income was used to determine the amount of child support will provide each other updated income information each year on or before
☐ The parent whose income was used to determine the amount of child support will provide updated income information within 30 days after receiving a written request from the other parent. A request for income information may be made once per calendar year.
☐ If the income of either parent used to determine the amount of child support changes, that parent will provide updated income information to the other parent within 30 days.
☐ The parent (or parents) whose income was used to calculate the amount of child support will provide updated income information at the request of the provincial child support service with which they are registered. There are provincial child support services in several provinces and territories.
You may agree to use one or more of the above, or you may want to deal with your disclosure obligations in a different way:

If either of you find it more practical not to share your respective incomes directly with each other, you may want to identify a third party, such as a legal adviser, where the updated income information could be sent. In that case, you can agree on a date to send the information or how many times it should be sent.

For example:	
☐ Parent A will send the required information	
on (date): to:	
\square Parent B will send the required information	
on (date): to:	
Notes:	
It is normal for both parents to obtain life insurance—even the parent who is paying child support. If there is no insurance and you pass away, your estate likely still have a child support obligation. You may wish to discuss this with legal adviser.	will
15. Life insurance	
You may want to think about how your child will be supported if one of before the child becomes financially independent. Many child support orders require parents to provide life insurance, with the other parent trust for the child or children.	t agreements and court
For example, both parents will:	
keep an insurance policy of \$ in force for	the children
 designate and keep the other parent as beneficiary in trust for th child support continues to be payable 	e children as long as
Notes:	

